25. MEDNARODNO STRELS (O PIOS EŽUS ELNAVOM) ET



II. - I3. JANUAR 2019

BILTEN

25[™]INTERNATIONAL SHOOTING COMPETITION RUŠE 2019


















President of the Republic of Slovenia

Honorary sponsor of the competition

The event is held under the honorary sponsorship of the President of the Republic of Slovenia, Borut Pahor.





















Mrs. Urška REPOLUSK

Mayor of the City of Ruše

Chair of the Organizing Committee

Dear all,

It gives me great pleasure and it is an honour for me to accept the role of the Chair of Organizing Committee this year's 25th International Air Rifle and Air Pistol Competition.

Year after year, Shooting club Ist Pohorski bataljon Ruše puts Ruše on the international sports map. They have always worked hard to organise outstanding shooting events, and thus gained international recognition and a wide media coverage at home as well as abroad.

The Club has won commendations for creating the friendly, welcoming atmosphere in which athletes and officials are always welcomed, while the competition presents the biggest sporting event for our local community of Ruše and its promotion in Slovenia and around the world. Renowned top athletes taking part in the event are proof enough of the organisers success.

I would like to use this opportunity to congratulate all members of our Shooting Club on well organised international events. I sincerely hope that this competition and good results will motivate young shooters from Ruše to persevere and continue contribute to the reputation of our beautiful town.

All the best!

Urška Repolusk, Mayor





















SODO

SISTEMSKI OPERATER
DISTRIBUCIJSKEGA OMREŽJA Z
FLEKTRIČNO ENERGIJO



















































Gradbeništvo **STRNAD**

















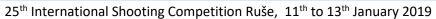




























ORGANIZING COMMITTEE / ORGANIZACIJSKI ODBOR

Urška REPOLUSK - chairman Janez SLAPAR - deputy chairman Ljubo GERMIČ - deputy chairman mag. Matjaž VODUŠEK - member Simon POTRČ - member Milan VERNIK - member Mihaela OSRAJNIK - member

PREPARING COMMITTEE / PRIREDITVENI ODBOR

Simon POTRČ - chairman Ljubo GERMIČ - deputy chairman Mihaela OSRAJNIK - member Janez TRUP - member Milan VERNIK - member Simeon GÖNC - member Alenka GERMIČ - member Dunja PODLESNIK - member Stanislav PODLESNIK - member

















TECHNICAL DELEGATE AND JURIES / TEHNIČNI DELEGAT IN ŽIRIJE

Technical delegate: Elvira VALANT, SLO (A4199)

COMPETITION JURY / ŽIRIJA TEKMOVANJA

Robert FERENČAK, SLO (A5156) Milan VERNIK, SLO (P00082) Mojca POTRČ, SLO (P02058)

JURY OF APPEAL / ŽIRIJA ZA PRITOŽBE

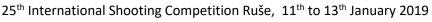
Elvira VALANT, SLO (A4199) Andreja GORJUP, SLO (A5780) Stanislav PODLESNIK, SLO (P00069)

RESULTS, TIME AND SCORING / KOMISIJA ZA RAZVRŠČANJE

Robert FERENČAK, SLO (A5156) Mojca POTRČ, SLO (P02058) Milan VERNIK, SLO (P00082)

EQUIPMENT CONTROL / KONTROLA OPREME

Andreja GORJUP, SLO (A5780) Adrijana STRNAD, SLO (P02056) Peter GOLOB, SLO (A5779) Lidija PODLESNIK, SLO



















COMPETITION OFFICIALS

COMPETITION MANAGER / VODJA TEKMOVANJA

Milan VERNIK, SLO (P00082)

10m Shooting Range - Qualifications

CHIEF RANGE OFFICER / GLAVNI SODNIK NA STRELNIH MESTIH

Jože MAJHENIČ, SLO (A3284)

RANGE OFFICERS / SODNIKI NA STRELNIH MESTIH

Stanko PODLESNIK, SLO (P00069) Mojca POTRČ, SLO (P02058) Janez TRUP, SLO (B2771) Silvo KOSTAJNŠEK, SLO (P00038) Darko ŠTANC, SLO (P02059) Milan Vernik, SLO (P00082) Janez OSRAJNIK, SLO (P02060)

Finals Shooting Range

CHIEF RANGE OFFICER / GLAVNI SODNIK NA STRELNIH MESTIH

Robert FERENČAK, SLO (A5156)

RANGE OFFICER / SODNIKI NA STRELNIH MESTIH

Peter GOLOB, SLO (A5779) Milan Vernik, SLO (P00082)

SIUS ASCOR OPERATOR / SIUS ASCOR OPERATERJA

Jernej ADLEŠIČ Damijan KLOPČIČ

COMPETITION ADMINISTRATION / TAJNIŠTVO TEKMOVANJA

Alenka GERMIČ - chairman Mojca POTRČ - member Nastja BUČAK - member Dragica LEŠNIK - member

REGISTRATION OFFICE / PRIJAVNA SLUŽBA

Marjana BLAŽKE - chairman Vlasta MAVROVIČ - member Mojca TOVORNIK - member Mihaela OSRAJNIK – member

HEALTH SERVICE / ZDRAVSTVENA SLUŽBA

Cvetka SVENŠEK

LIVE STREAM / PRENOS V ŽIVO

Jure BREČKO

OPENING and AWARDING CEREMONY / SLAVNOSTNA OTVORITEV in PODELITVE PRIZNANJ

Dunja PODLESNIK Mojca POTRČ

















COMPETITION SCHEDULE

Mixed Team

13:00 - 19:00	EQUIPMENT CONTROL
13:00 - 14:30	OFFICIAL TRAINING AIR RIFLE AND AIR PISTOL
15:00 - 15:50	Competition MIXED TEAMS Air Pistol
16:15 - 17:05	Competition MIXED TEAMS Air Rifle
17:30 - 18:00	FINAL MIXED TEAMS Air Pistol
18:25 - 18:55	FINAL MIXED TEAMS Air Rifle
19:30	TECHNICAL MEETING
SATURDAY, 12 th January	International competition Ruše
SATURDAY, 12 th January 7:30 - 18:00	International competition Ruše EQUIPMENT CONTROL
•	•
•	•
•	EQUIPMENT CONTROL
7:30 - 18:00	EQUIPMENT CONTROL AIR PISTOL JUNIOR WOMEN AND AIR PISTOL WOMEN
7:30 - 18:00 7:45 - 8:00	EQUIPMENT CONTROL AIR PISTOL JUNIOR WOMEN AND AIR PISTOL WOMEN Preparation and Sighting time

Preparation and Sighting time

AIR PISTOL WOMEN	AIR RIFLE JUNIOR WOMEN,	AIR RIELE WOMEN AIR
AIN FISTOL WOUVILIN,	AIN INII LE JOINION WOIVILIN,	AIN INII LL WOUVILIN, AIN

RIFLE MEN

11:35 – 11:50 Preparation and Sighting time

11:50 – 13:05 Competition Air Rifle Junior Women, Air Rifle Women, Air Pistol Women, Air

Rifle Men

AIR RIFLE JUNIOR MEN AND AIR RIFLE MEN

AIR PISTOL JUNIOR MEN AND AIR PISTOL MEN

Competition Air Pistol Junior Men and Air Pistol Men

13:30 – 13:45 Preparation and Sighting time

13:45 – 15:00 Competition Air Rifle Junior Men and Air Rifle Men

15:20 FINAL AIR PISTOL WOMEN AND AIR PISTOL JUNIOR WOMEN

16:05 FINAL AIR PISTOL MEN AND AIR PISTOL JUNIOR MEN

16:50 FINAL AIR RIFLE WOMEN AND AIR RIFLE JUNIOR WOMEN

17:35 FINAL AIR RIFLE MEN AND AIR RIFLE JUNIOR MEN

25th International Shooting Competition Ruše, 11th to 13th January 2019



FRIDAY, 11th January

9:40 - 9:55

9:55 - 11:10









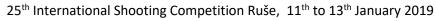






DINNER AND WELCOME PARTY (Hotel Veter)

SUNDAY, 13 th January	Grand Prix Ruše
7:30 - 19:35	EQUIPMENT CONTROL AIR PISTOL JUNIOR WOMEN, AIR PISTOL WOMEN, AIR JUNIOR PISTOL MEN, AIR PISTOL MEN, AIR RIFLE JUNIOR WOMEN, AIR RIFLE WOMEN, AIR RIFLE JUNIOR MEN, AIR RIFLE MEN
8:15 – 8:30	Preparation and Sighting time
8:30 – 9:45	Competition Air Pistol Women
	AIR PISTOL WOMEN
10:10 – 10:25	Preparation and Sighting time
10:25 – 11:40	Competition Air Pistol Men
	AIR PISTOL MEN
12:05 – 12:20	Preparation and Sighting time
12:20 – 13:35	Competition Air Rifle Women and Air Rifle Men
	AIR RIFLE WOMEN
14:00 – 14:15	Preparation and Sighting time
14:15 – 15:30	Competition Air Rifle Women
	AIR RIFLE MEN
15:55 – 16:10	Preparation and Sighting time
16:10 – 17:25	Competition Air Rifle Men
17:45	FINAL AIR PISTOL WOMEN
18:30	FINAL AIR PISTOL MEN
19:15	FINAL AIR RIFLE WOMEN
20:00	FINAL AIR RIFLE MEN



AWARDING CEREMONY (Shooting range)



20:30















PARTICIPATING NATIONS



SLOVENIA



AUSTRIA



CROATIA



HUNGARY



JAPAN



RUSSIA



SERBIA



SLOVAKIA



















MST RUŠE 2019 FINAL RESULTS 10m AIR RIFLE MIXED TEAM TEAM



Ruše FRI 11 JAN 2019

Rank	Bib No	Name								Seri	es		Total	Remarks
tank	DID NO	Name							1	2	3	4	TOTAL	Remarks
1		Serbia							104.3	105.7	100.4	41.2	496.7	
	4061	ARSOVIC Andrea	1						105.1	103.1	104.8	104.5	417.5	
		Finals shots:	10.5 10.1 10.7	10.6 10.4 10.0	10.4 10.6 10.8	10.2 10.3 10.2	9.9 10.0	10.7 10.3	10.5 10.8	10.7 10.3	10.7 10.5	10.5 10.0	249.7	
	4062	STEFANOVIC Mil		,		3,010			104.5	103.5	104.8	104.1	416.9	6
		Finals shots:	10.8 10.5 9.9	10.5 10.0 10.6	10.5 9.1 10.3	10.4 9.5 10.4	10.5 9.9	10.6 10.1	10.5 10.0	10.3 10.5	10.8 10.3	10.4 10.6	247.0	
2		Kustošija/SD Ko	ončarZa	greb 17	786				101.7	104.3	104.1	41.7	495.8	
	4051	GUSTIN Valentina	a						104.5	105.7	103.4	104.3	417.9	(1
		Finals shots:	10.2 10.2 10.6	10.4 10.5 10.0	10.3 10.2 10.8	9.9 10.8 9.9	10.1 10.2	10.4 10.5	10.5 10.1	10.1 10.5	10.5 10.7	10.7 10.5	248.6	
	4052	PETANJEK Borna		10.0	10.0	5.5			102.6	103.7	104.7	104.2	415.2	
		Finals shots:	10.0 10.3 10.7	9.6 10.3 9.8	10.1 10.9 10.4	10.8 10.8 9.3	10.3 9.9	10.7 10.4	10.7 10.7	9.6 10.3	10.5 10.4	10.6 10.1	247.2	
3		Varaždin/Bjelov	ar 1784						103.2	104.2	103.0	41.7	434.0	
	4022	MARIČIČ Miran							104.2	103.8	103,1	105.2	416.3	
		Finals shots:	10.0 10.1 9.9	10.0 9.9	10.7 10.1	10.7 10.2	10.6 10.5	10.3 10.5	10.3 10.9	10.7 10.6	10.3 10.3	10.4 10.5	217.5	-1
	4021	PEREC Tanja							102.7	105.1	103.7	104.2	415.7	
		Finals shots:	9.7 10.4 10.3	10.1 10.3	10.1 10.6	10.7 10.4	10.6 10.5	10.8 10.0	9.9 10.3	10.2 10.4	10.4 10.0	10.9 9.9	216.5	
4		Jedinstvo/Crver	na Zveze	da					102.6	104.8	102.6	41.3	393.0	
	4182	SEBIĆ Milenko							104.8	106.6	103.2	103.3	417.9	(-
		Finals shots:	10.2 10.7	10.6 10.4	9.8 10.0	10.7 10.2	10.2 10.6	10.5 10.8	10.1 9.9	10.4 10.8	10.2 10.5	10.7	197.3	
	4181	MALIĆ Marija							103.7	103.5	104.2	104.9	416.3	6-
		Finals shots:	10.6 10.0	9.5 10.2	10.6 10.4	10.2 10.0	10.2 10.1	10.7 10.2	10.6 10.4	10.5 10.5	10.5 9.9	10.6	195.7	

Version of 11 JAN 2019, 19:17

F200000TA1101190000.1.AR60.0.001.pdf

B54F

age 1 of 2





















Rank	Dib No	Nama	Name								Series				
Kalik	DID NO	Name							1	2	3	4	Total	Remarks	
5		Russia							102.6	101.6	101.9	42.4	348.5		
	4011	BRATCHIKOVA I	Vatalia						105.8	103.5	103.8	104.1	417.2	2	
		Finals shots:	10.1	10.5	10.2	10.1	10.4	10.0	10,5	10.4	9.9	10.7	175.3	3	
			10.6	10.2	10.2	10.0	10.6	10.4	10.5						
	4012	FETISOV Vladisla	av						105.0	104.1	103.4	104.0	416.	5	
		Finals shots:	9.8	10.1	10.3	10.2	10.9	10.4	9.6	10.5	9.7	9.9	173.2	2	
			10.1	9.6	10.5	10.1	10.0	10.7	10.8						

Protest Date / Time:

Summary

Number of athletes on this list: 10; Total number of athletes: 42

Legend
Bib No Bib Number so Athlete eliminated by Shoot off for tile soft Shoot off

Version of 11 JAN 2019, 19:17 F20000TA1101190000.1.AR60.0.001.pdf B54F 2 Page 2 of 2























MST RUŠE 2019 RESULTS 10m AIR RIFLE MIXED TEAM TEAM



Ruše FRI 11 JAN 2019

ank	Bib No	Nama		Seri	es		Total Remarks
MIK	BID NO	Ivarrie	1	2	3	4	TOTAL REMARKS
1		Serbia	209.6	206.6	209.6	208.6	834.4
	4061	ARSOVIC Andrea	105.1	103.1	104.8	104.5	417.5
	4062	STEFANOVIC Milutin	104.5	103.5	104.8	104.1	416.9
2		Jedinstvo/Crvena Zvezda	208.5	210.1	207.4	208.2	834.2
	4182	SEBIĆ Milenko	104.8	106.6	103.2	103.3	417.9
	4181	MALIĆ Marija	103.7	103.5	104.2	104.9	416.3
3		Russia	210.8	207.6	207.2	208.1	833.7
	4011	BRATCHIKOVA Natalia	105.8	103.5	103.8	104.1	417.2
	4012	FETISOV Vladislav	105.0	104.1	103.4	104.0	416.5
4		Kustošija/SD Končar Zagreb 1786	207.1	209.4	208.1	208.5	833.1
	4051	GUSTIN Valentina	104.5	105.7	103.4	104.3	417.9
	4052	PETANJEK Borna	102.6	103.7	104.7	104.2	415.2
5		Varaždin/Bjelovar 1784	206.9	208.9	206.8	209.4	832.0
	4022	MARIČIČ Miran	104.2	103.8	103.1	105.2	416.3
	4021	PEREC Tanja	102.7	105.1	103.7	104.2	415.7
6		SCP Bratislava/Dukla 1	207.2	206.4	209.2	208.5	831.3
	4042	JANY Patrik	105.0	102.6	104.9	105.5	418.0
	4041	BENIKOVA Diana	102.2	103.8	104.3	103.0	413.3
7		Slovenia 1	207.2	207.2	208.7	205.4	828.5
	4111	DVORŠAK Živa	104.0	105.1	103.1	103.9	416.1
	4112	MARKOJA Robert	103.2	102.1	105.6	101.5	412.4
8		Finomito Sportolovo Klub 1	207.2	207.3	207.4	206.4	828.3
	4161	BAJOS Gitta	103.1	104.1	103.7	104.0	414.9
	4162	PEKLER Zalan	104.1	103.2	103.7	102.4	413.4
9		Slovenia 4	204.7	207.2	207.5	206.2	825.6
	4142	LUKIĆ Luka	102.7	103.4	103.7	103.6	413.4
	4141	HRAŠOVEC Urška	102.0	103.8	103.8	102.6	412.2

Version of 11 JAN 2019, 17:29

Q200000TA1101190000.1.AR60.0.001.pdf

Page 1 of





















n.	Rih No	Name		Seri	ies		Total	Remarks
nk	Bib No	Ivaine	1	2	3	4	Total	remarks
10		Novi Beograd - UŠČE	204.2	205.1	206.1	208.3	823.7	
	4071	LAZAREVIC Kristina	101.8	102.5	104.2	105.8	414.3	
	4072	MITROVIC Aleksa	102.4	102.6	101.9	102.5	409.4	
11		ŠCP Bratislava/Dukla 2	206.8	204.7	207.3	203.1	821.9	
	4081	HYBLEROVA Jana	103.1	102.5	104.3	104.1	414.0	
	4082	MEDVED Matej	103.7	102.2	103.0	99.0	407.9	
12		Končar Zagreb 1786	204.9	206.0	205.2	203.5	819.6	
	4412	MIKULJAN Andrija	102.7	103.4	103.7	103.7	413.5	
	4411	HERCEG Estera	102.2	102.6	101.5	99.8	406.1	
13		Lotrič Železniki	205.6	207.3	201.9	200.8	815.6	
	4191	MARKELJ Vesna	104.3	104.8	100.3	101.8	411.2	
		BABAČA Erman Ernest		102.5			404.4	
14		BHSE	201.8	203.9	204.9	204.8	815.4	
	4031	HANAK Gabriella	103.4	101.6	102.4	103.2	410.6	
		SIMO Komel		102.3			404.8	
15		Slovenia 2	203.3	202.9	205.0	203.9	815.1	
	4121	LUKIĆ Suzana	101.0	102.4	102.9	101.6	407.9	
	4122	PETELINEK Jakob	102.3	100.5	102.1	102.3	407.2	
16		Pomurje 1	204.2	202.1	203.1	204.7	814.1	
	4001	ŠPINDLER Nuša	101.7	100.7	103.3	101.8	407.5	
	4002	REŽONJA Leon	102.5	101.4	99.8	102.9	406.6	
17		1956 Trbovlje	199.6	204.7	202.4	205.8	812.5	
	4101	STRAKUŠEK Vesna	100.5	102.9	101.3	101.7	406.4	
	4102	STRAKUŠEK Oto	99.1	101.8	101.1	104.1	406.1	
18		Slovenia 3	201.2	204.5	202.0	204.2	811.9	
	4132	SOČIČ Jure	102.1	102.8	100.9	100.5	406.3	
	4131	ŽNIDARIČ Nuša	99.1	101.7	101.1	103.7	405.6	
19		I. Pohorski bataljon Ruše 1	200.0	207.1	199.1	200.0	806.2	
	4092	POTRČ Simon	100.7	104.8	100.6	102.2	408.3	
	4091	JUNGER Zala	99.3	102.3	98.5	97.8	397.9	
20		I. Pohorski bataljon Ruše 2	197.6	200.6	199.0	197.2	794.4	
	4152	JAKOPIČEK Patrik	100.2	103.2	102.4	97.5	403.3	
	4151	KREMPL Urška	97.4	97.4	96.6	99.7	391.1	

Version of 11 JAN 2019, 17:29

Q200000TA1101190000.1.AR60.0.001.pdf

B54F

Page 2 of 3





















Rank	Bib No	Manaa	- 101 -	Total	Remarks			
Kalik	סוט ועט	Name	1	2	3	4	Total	Remarks
21		Pomurje 2	198.2	200.1	197.0	197.4	792.7	
	4201	KOSI Antonija	101.6	99.7	99.0	97.1	397.4	
	4202	PRAJNDL Žiga	96.6	100.4	98.0	100.3	395.3	Feb.

Protest Date / Time:

Summary

Number of athletes on this list: 42; Total number of athletes: 42; Total number of teams: 21

 Legend Bib No
 Bib Number
 DNS
 Did Not Start

 Version of 11 JAN 2019, 17:29
 Q200000TA1101190000.1.AR60.0.001.pdf
 B54F
 2
 Page 3 of 3























MST RUŠE 2019 FINAL RESULTS 10m AIR PISTOL MIXED TEAM TEAM



Ruše FRI 11 JAN 2019

Rank	Dib No	Name								Ser	ies	Total	Remarks	
ank	DID NO	Name							1	2	3	4	Total	Remarks
1		Russia 1							100.3	104.3	102.2	39.3	487.3	
	4212	CHERNOUSOV	Artem						96	95	97	98	386- 6x	
		Finals shots:	10.1 9.6	10.3	10.7		9.8 10.1	10.4 10.1	10.7 10.6	10.5 9.8	10,6 10.7	10.6 10.1	245.3	
	4211	BATSARASHKIN		10.7	10.3	9.3			94	97	95	96	382-13x	
		Finals shots:	10.6 9.9 10.5	9.2 10.2 9.8	10.1 10.8 10.8	10.1 10.5 10.4	9.7 10.5	10.6 8.4		10.0 10.5	10.0 9.9	10.7 8.4	242.0	
2		Serbia 1							101.3	98.7	103.1	41.1	487.1	
	4292	MIKEC Damir							95	98	98	96	387-16x	
		Finals shots:		9.9 10.5 10.7		10.8 10.4 9.7	9.2 10.3		10.1 10.0	9.9 9.4	9.9 10.8	10.4 10.2	245.3	
	4291	ARUNOVIC Zora		10.1	10.2	0.7			95	98	98	96	387- 9x	0
		Finals shots:	10.2	9.6 10.2 10.0	10.7 10.1 9.0		10.4 10.5		10.1 10.0	9.4 10.9		10.1 10.6	241.8	
3		Russia 2							98.8	98.7	100.6	40.2	419.5	
	4222	MUKHAMETIAN	OV Vadi	m					98	95	98	95	386-15x	
		Finals shots:	10.7 10.5 10.3	10.8 9.7	9.5 10.2	9.1 10.6	8.5 9.3	10.3 10.1		9.9 9.6	9.6 10.2	9.9 10.9	209.8	Ċ.
	4221	LOMOVA Margar							95	95	95	95	380-10x	i i
		Finals shots:	10.1 9.7 9.0	10.5 10.3	9.8 10.3	9.3 10.0	10.5 10.0	9.3 9.9		9.4 10.8	10.3 10.1	10.2 10.3	209.7	
4		Serbia 2							96.7	100.4	99.3	40.2	375.2	
	4302	GRGIC Dimitrije							96	96	98	96	386-13x	
		Finals shots:	10.6 10.3	8.6 9.5	9.4 10.5	10.8 9.8	10.0 10.5	10.1 10.2			10.8 9.2	9.8	191.2	
	4301	MOMCILOVIC VI	ELICKO'	VIC Bol	oana				94	98	96	95	383-12x	
		Finals shots:	10.4 10.5	9.0 8.6	8.1 9.7	10.8 10.0	9.0 9.9	8.7 9.4	9.8 10.2		10.3 9.7	10.4	184.0	

Version of 11 JAN 2019, 18:25

F200000TA1101190000.1.AP60.0.001.pdf

B54F

age 1 of 2





















Donk	Bib No	Nama								Seri		Total	Remarks	
Rank	BID NO	Name							1	2	3	4	iotai	Remarks
5		BHSE							100.3	98.8	97.2	39.2	335.5	
	4232	TATRAI Miklos							96	96	95	97	384-16x	
		Finals shots:	10.5	10.4	9.9	9.0	9.3	10.3	10.6	10.7	9.4	9.8	169.3	
			10,3	10.5	10.2	10.3	8,8	9.3	10.0					
	4231	SIKE Renata							89	96	98	93	376-10x	
		Finals shots:	10.9	10.3	10.5	9.2	10.3	10.3	8.5	9.6	9.7	9.9	166.2	
			9.4	9.5	9.8	8.7	9.7	9.8	10.1					

Protest Date / Time:

Summary

Number of athletes on this list: 10; Total number of athletes: 28

 Legend Bib No
 80
 Athlete eliminated by Shoot-off for tie
 S-off
 Shoot-off

 Version of 11 JAN 2019, 18:25
 F200000TA1101190000.1.AP60.0.001.pdf
 B54F
 1
 Page 2 of 2























MST RUŠE 2019 RESULTS 10m AIR PISTOL MIXED TEAM TEAM



Ruše FRI 11 JAN 2019

Rank	Bib No	Nama	Series			Total	Remarks	
vailk	סוא מום	name	1	2	3	4	Total	Izeliai ka
1		Serbia 1	190	196	196	192	774-25x	
	4292	DAMIR Mikec	95	98	98	96	387-16x	
	4291	ARUNOVIC Zorana	95	98	98	96	387- 9x	
2		Serbia 2	190	194	194	191	769-25x	
	4302	GRGIC Dimitrije	96	96	98	96	386-13x	
	4301	MOMCILOVIC VELIC. Bobana	94	98	96	95	383-12x	
3		Russia 1	190	192	192	194	768-19x	
	4212	CHERNOUSOV Artem	96	95	97	98	386- 6x	
	4211	BATSARASHKINA Vitalina	94	97	95	96	382-13x	
4		Russia 2	193	190	193	190	766-25x	
	4222	MUKHAMETIANOV Vadim	98	95	98	95	386-15x	
	4221	LOMOVA Margarita	95	95	95	95	380-10x	
5		BHSE	185	192	193	190	760-26x	
	4232	TATRAI Miklos	96	96	95	97	384-16x	
	4231	SIKE Renata	89	96	98	93	376-10x	
6		Japan 1	188	192	190	190	760-18x	
	4242	MATSUDA Tomoyuki	93	98	96	96	383-12x	
	4241	KONISHI Yukari	95	94	94	94	377- 6x	
7		Japan 2	186	192	188	189	755-18x	
	4252	SONODA Yoshibobu	91	94	97	96	378-11x	
	4251	SATO Akiko	95	98	91	93	377- 7x	
8		Slovenia 2	187	188	182	189	746-17x	
	4342	ČEPER Jože	93	95	91	96	375- 9x	
	4341	TKALEC Jagoda	94	93	91	93	371- 8x	
9		Niederösterreich 1	181	189	182	188	740-13x	
	4262	LAMPL Thomas	92	93	92	95	372- 8x	

Version of 11 JAN 2019, 16:08

Q200000TA1101190000.1.AP60.0.001.pdf

Page 1 of 2





















Dank	Dib Na	Nama		Seri	es		Total	Remarks
Kank	Bib No	Name	- 1	2	3	4	Total	Kemarks
10		Slovenia 3	185	183	188	184	740- 9x	
	4311	PREZELJ Anja	92	92	94	93	371- 5x	t
	4312	GMAJNIČ Anže	93	91	94	91	369- 4x	•
11		Slovenia 1	185	186	178	185	734-20x	
	4332	STOJAK Sašo	95	92	92	91	370- 8x	
	4331	SMOLIČ Klara	90	94	86	94	364-12x	•
12		Niederösterreich 2	176	189	180	181	726- 9x	
	4272	KRAINZ Peter	88	94	91	91	364- 4x	¢.
	4271	ZIMPER Lisa	88	95	89	90	362- 5x	•
13		Slovenia 4	185	178	176	174	713- 9x	
	4321	ŠČURI Sara	94	88	91	88	361- 6x	¢
	4322	CELEC Domen	91	90	85	86	352- 3x	¢.
14		I. Pohorski bataljon Ruše	174	179	173	181	707- 7x	
	4351	SULJIČ Sabina	93	92	90	90	365- 2x	C
	4352	JUNGER Dušan	81	87	83	91	342- 5x	¢

Protest Date / Time:

Summary

Number of athletes on this list: 28; Total number of athletes: 28; Total number of teams: 14

Legend

Dib Numb

Version of 11 JAN 2019, 16:08

Q200000TA1101190000.1.AP60.0.001.pdf

B54F

F735E85B
Page 2 of 2



OFFICIAL ISSF RESULTS PROVIDER























MST RUŠE 2019 **FINAL RESULTS** 10m AIR RIFLE MEN



Ruše SAT 12 JAN 2019

Rk	Bib No	Name	Nat	1st Co Sta		2r	nd Com	petitio	n Stage	e - Elim	ination		Total	Remarks
1	356	PENI Istvan	HUN	52.6 10.7 10.6 10.2 10.8 10.3	103.9 10.0 10.2 10.3 10.4 10.4	124.8 10.3 10.6	146.5 10.9 10.8	167.8 10.5 10.8	188.4 10.4 10.2	209.6 10.7 10.5	230.6 10.5 10.5	10.7 10.6	251.9	
2	310	MARIČIĆ Miran	CRO	52.2 10.4 10.2 10.2 10.8 10.6	103.4 10.3 10.0 10.4 9.9 10.6	124.4 10.7 10.3	145.2 10.7 10.1	166.7 10.7 10.8	187.8 10.5 10.6	208.7 10.5 10.4	228.5 10.1 9.7	10.6 10.7	249.8	
3	302	JANY Patrik	SVK	51.5 10.2 10.4 10.7 10.2 10.0	103.2 10.2 10.7 10.6 10.6 9.6	124.4 10.7 10.5	145.1 10.6 10.1	165.9 10.8 10.0	186.6 10.3 10.4	207.0 9.5 10.9	10.0 10.3		227.3	
1	334	GORŠA Petar	CRO	51.9 10.4 10.3 10.3 10.3 10.6	103.4 10.5 10.6 9.9 10.2 10.3	124.5 10.6 10.5	145.1 10.0 10.6	9.9 10.4	186.3 10.6 10.3	10.1 10.2			206.6	
5	333	SEBIĆ Milenko	SRB	51.9 10.9 9.9 10.8 10.0 10.3	103.5 10.7 10.4 10.2 10.0 10.3	124.2 10.2 10.5	145.0 10.4 10.4	165.5 10.3 10.2	10.2 10.6				186.3	SO
3	315	MIKULJAN Andrija	CRO	51.1 10.9 9.8 10.2 10.2 10.0	102.5 10.5 9.9 10.6 9.9 10.5	122.9 10.1 10.3	144.3 10.7 10.7	9.9 10.6					164.8	
7	357	SOMOGYI Peter	HUN	50.7 9.2 10.4 10.3 10.8 10.0	103.1 10.6 10.3 10.6 10.4 10.5	124.2 10.6 10.5	10.1 9.7						144.0	
3	301	FETISOV Vladislav	RUS	49.3 9.6 10.0 10.2 9.7 9.8	101.2 10.4 10.7 10.5 10.4 9.9	9.9 10.4							121.5	

Note
Please note that there are records equally achieved by several athletes and only the first to set the record is shown. Refer to the Records list on ISSF website: www.issf-sports.org

Legend 7AF1293F Bib No SO Bib Number Athlete eliminated by Shoot-off for tie Nation Rank F100000IA1201190000.400000.AR60.0.001.pdf Version of 12 JAN 2019, 18:55 B54F



























MST RUŠE 2019 RESULTS 10m AIR RIFLE MEN Qualification



Ruše SAT 12 JAN 2019

Donle	FP	Dib Ma	Name	NI-4	Toors			Seri	es		- 1	Total	Re
Rank	FP	Bib No	Name	Nat	Team	1	2	3	4	5	6	Total	m
1	3	357	SOMOGYI Peter	HUN		104.0	104.2	106.3	105.3	105.4	104.7	629.9	Q
2	23	333	SEBIĆ Milenko	SRB	Serbia	105.2	104.3	103.1	105.1	105.9	105.1	628.7	Q
3	4	302	JANY Patrik	SVK	Slovakia	103.3	104.4	104.2	105.4	106.0	104.2	627.5	Q
4	13	356	PENI Istvan	HUN		105.0	104.0	104.9	104.2	103.7	105.6	627.4	Q
5	5	334	GORŠA Petar	CRO	Croatia	103.1	103.2	104.0	105.6	105.9	104.6	626.4	C
6	6	301	FETISOV Vladislav	RUS		104.3	101.9	104.2	104.5	104.3	103.7	622.9	Q
7	42	310	MARIČIĆ Miran	CRO	Croatia	102.3	103.9	105.2	104.1	104.1	103.2	622.8	Q
8	34	315	MIKULJAN Andrija	CRO	Croatia	104.5	101.8	103.7	104.9	102.7	104.6	622.2	C
9	14	322	STEFANOVIC Milutin	SRB	Serbia	105.3	103.0	104.9	103.4	102.8	102.6	622.0	F
10	35	346	DEBEVEC Rajmond	SLO		103.6	104.2	102.2	105.1	103.6	102.9	621.6	į.
11	17	326	PRESTEREL Anže	SLO	Slovenia	103.5	102.8	103.3	104.5	102.9	104.3	621.3	k.
12	44	314	MITROVIĆ Aleksa	SRB	Serbia	103.9	102.5	104.9	100.8	104.7	103.8	620.6	i
13	16	316	PETANJEK Borna	CRO		104.8	103.5	103.5	103.9	102.6	102.0	620.3	1
14	12	320	OBOROVEČKI Martin	CRO		103.9	103.4	103.3	102.4	104.1	103.1	620.2	:
15	31	335	ČERINA Marin	CRO		101.6	103.3	102.1	103.8	105.9	103.4	620.1	ii .
16	26	317	ĐURKOVIĆ Bojan	CRO		102.2	103.0	103.5	101.9	105.3	103.6	619.5	i.
17	28	304	SULEK Stefan	SVK	Slovakia	102.1	102.5	103.5	104.7	101.9	103.0	617.7	
18	39	305	HOLKO Ondrej	SVK		102.1	104.6	101.5	101.8	103.8	103.6	617.4	ļ
19	32	337	MOIČEVIĆ Željko	SLO		104.2	101.4	101.3	104.1	102.0	103.7	616.7	
20	7	325	PETELINEK Jakob	SLO	Slovenia	102.7	102.7	102.7	101.7	102.6	104.1	616.5	j
21	17	323	TOMAŠEVIĆ Denis	CRO		102.2	104.7	102.5	100.2	103.9	103.0	616.5	;
22	11	324	MARKOJA Robert	SLO	Slovenia	101.9	103.7	103.4	103.5	103.6	99.7	615.8	j.
23	10	303	MEDVED Matej	SVK	Slovakia	99.4	102.8	102.1	102.7	104.1	101.2	612.3	j
24	18	255	KADUNC Maj	SLO	SD Trzin	100.8	101.1	102.1	102.8	103.1	101.4	611.3	1
25	41	309	FABJAN Boštjan	SLO		101.6	100.9	103.1	102.0	101.3	102.0	610.9)
26	30	313	JODL Benjamin	SLO		99.9	101.4	101.1	102.2	103.0	103.1	610.7	
27	15	331	ADLEŠIČ Jernej	SLO	SD Trzin	103.9	100.5	97.9	102.2	103.7	100.9	609.1	Ė
28	24	312	POTRČ Simon	SLO		102.4	99.4	100.7	100.7	103.8	100.2	607.2	k
29	22	359	REŽONJA Leon	SLO		100.8	101.5	101.3	99.5	102.5	100.9	606.5	į.
30	22	350	BULAJA Darko	CRO		99.4	100.7	101.4	101.7	103.5	99.8	606.5	
31	20	332	MOČNIK Žan	SLO	SD Trzin	101.7	101.1	102.2	102.4	98.6	97.6	603.6	
32	40	308	SIMO Kornel	HUN		98.4	100.1	100.4	101.8	101.4	100.8	602.9	j
33	36	351	SEVER Kristijan	CRO		102.8	98.0	104.2	101.3	99.8	95.5	601.6	
34	37	306	RAVNIKAR Viljem	SLO		97.9	99.6	100.8	96.1	98.7	101.1	594.2	2
		348	VAS Peter	HUN									
oreier	of 1	2 1411 20	119, 14:59	Q100000IA1	201100000 4	100000 45	en n n	01 ndf	7	354F	5	Page 1	0.5



























MST RUŠE 2019 RESULTS 10m AIR RIFLE MEN TEAM



Ruše SAT 12 JAN 2019

	Dile M	Maria.			Seri	es			Tetal	Demode
ank	Bib No	Name	1	2	3	4	5	6	Total	Remarks
1		Croatia	309.9	308.9	312.9	314.6	312.7	312.4	1871.4	
	334	GORŠA Petar	103.1	103.2	104.0	105.6	105.9	104.6	626.4	
	310	MARIČIĆ Miran	102.3	103.9	105.2	104.1	104.1	103.2	622.8	
	315	MIKULJAN Andrija	104.5	101.8	103.7	104.9	102.7	104.6	622.2	
2		Serbia	314.4	309.8	312.9	309.3	313.4	311.5	1871.3	
	333	SEBIĆ Milenko	105.2	104.3	103.1	105.1	105.9	105.1	628.7	
	322	STEFANOVIC Milutin	105.3	103.0	104.9	103.4	102.8	102.6	622.0	Ph.
	314	MITROVIĆ Aleksa	103.9	102.5	104.9	100.8	104.7	103.8	620.6	
3		Slovakia	304.8	309.7	309.8	312.8	312.0	308.4	1857.5	
	302	JANY Patrik	103.3	104.4	104.2	105.4	106.0	104.2	627.5	
	304	SULEK Stefan	102.1	102.5	103.5	104.7	101.9	103.0	617.7	1
	303	MEDVED Matej	99.4	102.8	102.1	102.7	104.1	101.2	612.3	
4		Slovenia	308.1	309.2	309.4	309.7	309.1	308.1	1853.6	
	326	PRESTEREL Anže	103.5	102.8	103.3	104.5	102.9	104.3	621.3	
	325	PETELINEK Jakob	102.7	102.7	102.7	101.7	102.6	104.1	616.5	
	324	MARKOJA Robert	101.9	103.7	103.4	103.5	103.6	99.7	615.8	
5		SD Trzin	306.4	302.7	302.2	307.4	305.4	299.9	1824.0	
	255	KADUNC Maj	100.8	101.1	102.1	102.8	103.1	101.4	611.3	
	331	ADLEŠIČ Jernej	103.9	100.5	97.9	102.2	103.7	100.9	609.1	
	332	MOČNIK Žan	101.7	101.1	102.2	102.4	98.6	97.6	603.6	

Protest Date / Time:

Summary

Number of athletes on this list: 15; Total number of athletes: 91; Total number of teams: 5

 Legend
 D221AFA4

 Bib No
 Bib Number

 Version of 12 JAN 2019, 15:00
 Q100000TA1201190000.400000.AR60.0.001.pdf
 B54F
 5
 Page 1 of 1



























MST RUŠE 2019 FINAL RESULTS 10m AIR PISTOL MEN



Ruše SAT 12 JAN 2019

Rk	Bib No	Name	Nat	1st Co Sta		2r	nd Con	petitio	n Stage	e - Elim	ination		Total	Remarks
1	104	KILIN Nikolai	RUS	50.5 9.7 10.3 10.1 10.1 10.3	9.6 10.5 9.9 9.6 10.3	120.6 10.0 10.2	9.0 10.7	161.3 10.7 10.3	181.4 9.5 10.6	201.0 9.9 9.7	222.3 10.5 10.8	10.4 10.6	243.3	
2	101	CHERNOUSOV Artem	RUS	50.5 9.9 10.2 10.5 9.9 10.0	100.4 10.0 10.3 9.6 9.7 10.3	9.9 9.2	138.9 9.9 9.5	159.7 10.3 10.5	180.0 10.3 10.0	200.4 10.1 10.3	220.8 10.6 9.8	10.7 10.2	241.7	
3	126	MIKEC Damir	SRB	50.1 9.9 9.6 10.2 10.0 10.4	99.5 10.3 10.6 10.3 8.9 9.3	119.9 10.3 10.1	140.9 10.4 10.6	159.8 9.2 9.7	179.6 9.9 9.9	199.8 9.9 10.3	9,6 9.9		219.3	
4	105	MATSUDA Tomoyuki	JPN	49.1 9.7 9.8 10.9 8.9 9.8	100.1 10.5 9.5 10.2 10.3 10.5	120.3 10.0 10.2	9.7 10.4	9.4 10.7	181.0 10.1 10.4	9.1 9.3			199.4	
5	148	KAČAVENDA Uroš	CRO	50.9 10.5 10.0 9.8 10.5 10.1	97.4 8.9 9.2 9.1 9.5 9.8	118.2 10.7 10.1	9.8 10.7	158.5 10.4 9.4	9.9 8.5				176.9	
6	127	GRGIC Dimitrije	SRB	48.6 9.4 9.9 9.9 10.2 9.2	99.2 9.7 10.0 10.5 10.1 10.3	118.3 8.3 10.8	138.7 10.7 9.7	9.8 9.8					158.3	
7	103	MUKHAMETIANOV Vadim	RUS	49.6 9.4 9.9 10.6 10.5 9.2	96.9 8.8 9.8 10.7 8.8 9.2	117.4 10.2 10.3	10,5 10.5						138.4	
8	102	ISAKOV Mikhail	RUS	9.1 9.6 9.6 9.1 9.8	97.1 10.5 10.1 9.9 10.4 9.0	9.6 9.9							116.6	

Note

Please note that there are records equally achieved by several athletes and only the first to set the record is shown.

Refer to the Records list on ISSF website: www.issf-sports.org

 Legend
 ADF78748

 Bib No
 Bib Number
 Nat
 Nation
 Rk
 Rank

 Version of 12 JAN 2019, 17:12
 F100000IA1201190000.4000000.AP60.0.001.pdf
 B54F
 1
 Page 1 of 1









OFFICIAL ISSF RESULTS PROVIDER



















MST RUŠE 2019 RESULTS 10m AIR PISTOL MEN Qualification



Ruše SAT 12 JAN 2019

Dank	ED	Dib N-	Name	Nie4	Table			Serie	es			Total	Re
Rank	FP	Bib No	Name	Nat	Team	1	2	3	4	5	6	Total	m
1	12	104	KILIN Nikolai	RUS	Russia	97	94	97	100	100	97	585-18x	
2	14	126	MIKEC Damir	SRB		97	99	98	97	94	97	582-21	
3	38	101	CHERNOUSOV Artem	RUS	Russia	96	97	98	95	96	99	581-20x	
4	18	105	MATSUDA Tomoyuki	JPN		97	96	97	96	96	97	579-22x	. C
5	45	127	GRGIC Dimitrije	SRB		97	95	97	99	96	95	579-19x	
6	32	102	ISAKOV Mikhail	RUS		96	98	97	92	97	97	577-17×	
7	43	148	KAČAVENDA Uroš	CRO	Croatia	97	99	95	96	93	93	573-15x	: 0
8	24	103	MUKHAMETIANOV Vadim	RUS	Russia	93	97	98	94	94	97	573-14x	C
9	10	111	NAGY Laszlo	HUN		95	97	94	97	96	93	572-13x	i.
10	35	132	ČEPER Jože	SLO	Slovenia	93	96	99	96	95	93	572-12x	Į.
11	6	110	TATRAI Miklos	HUN		94	95	94	97	96	95	571-13	1
12	33	139	POSAVEC Željko	CRO	Croatia	97	94	95	94	95	95	570-20x	ŗ
13	36	107	TUZINSKY Juraj	SVK	Slovakia	96	94	93	95	93	98	569-12x	1
14	34	106	SONODA Yoshibobu	JPN		97	94	96	92	92	97	568-16	1
15	19	129	KOVAČEVIĆ Josip	CRO		97	99	93	93	92	94	568-12	1
16	30	114	CINDRIĆ Vlado	CRO	Croatia	93	91	96	96	96	95	567-15x	
17	8	109	KOSTUR Marek	SVK	Slovakia	90	97	95	96	95	94	567-14	
18	44	122	SIMONIČ Boštjan	SLO		96	92	95	97	94	93	567-12x	
19	29	133	STOJAK Sašo	SLO	Slovenia	93	92	94	96	96	95	566-13	
20	9	134	TKALEC Peter	SLO	Slovenia	92	96	95	94	94	95	566-12x	
21	20	108	BALAZ Peter	SVK	Slovakia	96	94	94	91	96	94	565-11x	
22	2	120	LAMPL Thomas	AUT		94	90	95	96	93	94	562-10x	
23	7	128	ŠPIRELJA Saša	CRO		95	95	90	93	92	95	560- 82	
24	42	113	CINDRIĆ Matija	CRO		94	91	93	90	93	98	559-13x	
25	26	118	GRAMNJAK Boris	CRO		91	89	95	94	95	95	559-11x	
26	11	130	SUNKO Darko	CRO		92	90	92	93	92	95	554-15x	
27	28	119	KRAINZ Peter	AUT		94	93	90	91	88	98	554- 82	0
28	25	123	SIMONIČ Simon	SLO		94	91	91	93	93	92	554- 4x	
29	22	121	LOBOREC Krešimir	CRO		88	90	95	94	92	93	552-10x	
30	21	156	NIKOLIĆ Petar	SRB		89	91	89	93	94	95	551-10x	
31	5	145	OŠEP Aleksander	SLO		87	91	92	96	90	94	550-10	
32	15	143	IVANC Rok	SLO		93	88	94	90	92	93	550- 8	
33	27	144	IVANC Franci	SLO		87	91	89	90	89	87	533- 3	
34	12	141	PEVEC Teodor	SLO		84	90	84	93	81	88	520- 8x	
35	31	146	HRIBAR Marjan	SLO		89	84	80	81	83	86	503- 3	
ersion	of 1	2 JAN 20	19. 19:01	Q1000001A12	01190000.400	00000 AP	60 O OO	1 pdf	P	54F	1	Page 1	of



























MST RUŠE 2019 RESULTS 10m AIR PISTOL MEN TEAM



Ruše SAT 12 JAN 2019

	Bib No	Name			Seri	es			T-4-1	Remarks
Rank	BID NO	Name	1	2	3	4	5	6	Total	Remarks
1		Russia	286	288	293	289	290	293	1739-52x	
	104	KILIN Nikolai	97	94	97	100	100	97	585-18x	
	101	CHERNOUSOV Artem	96	97	98	95	96	99	581-20x	C .
	103	MUKHAMETIANOV Vadim	93	97	98	94	94	97	573-14x	
2		Croatia	287	284	286	286	284	283	1710-50x	
	148	KAČAVENDA Uroš	97	99	95	96	93	93	573-15x	
	139	POSAVEC Željko	97	94	95	94	95	95	570-20x	
	114	CINDRIĆ Vlado	93	91	96	96	96	95	567-15x	t.
3		Slovenia	278	284	288	286	285	283	1704-37x	
	132	ČEPER Jože	93	96	99	96	95	93	572-12x	
	133	STOJAK Sašo	93	92	94	96	96	95	566-13x	Ġ.
	134	TKALEC Peter	92	96	95	94	94	95	566-12x	
4		Slovakia	282	285	282	282	284	286	1701-37x	
	107	TUZINSKY Juraj	96	94	93	95	93	98	569-12x	ý.
	109	KOSTUR Marek	90	97	95	96	95	94	567-14x	
	108	BALAZ Peter	96	94	94	91	96	94	565-11x	Ć.

Protest Date / Time:

Summary

Number of athletes on this list: 12; Total number of athletes: 90; Total number of teams: 4

 Legend
 BIb No
 BIb Number
 DNS
 DId Not Start

 Version of 12 JAN 2019, 11:23
 Q100000TA1201190000.4000000.AP60.0.001.pdf

E089926F

1 Page 1 of 1









25th International Shooting Competition Ruše, 11th to 13th January 2019















B54F





MST RUŠE 2019 FINAL RESULTS 10m AIR RIFLE WOMEN



Ruše SAT 12 JAN 2019

Rk	Bib No	Name	Nat	1st Co Sta		2r	nd Com	petitio	n Stag	e - Elim	ination		Total	Remarks
1	219	ARSOVIC Andrea	SRB	53.2 10.4 10.5 10.8 10.9 10.6	105.3 10.2 10.8 10.2 10.6 10.3	126.2 10.6 10.3	147.2 10.4 10.6	167.8 10.4 10.2	188.3 9.9 10.6	209.1 10.3 10.5	230.2 10.5 10.6	10.1 10.5	250.8	
2	221	DVORŠAK Živa	SLO	52.0 10.3 10.0 10.4 10.5 10.8	103.6 10.2 9.9 10.4 10.6 10.5	124.6 10.3 10.7	145.7 10.7 10.4	166.7 10.9 10.1	187.9 10.6 10.6	207.6 9.5 10.2	228.4 10.1 10.7	9.7 10.8	248.9	
3	233	ZELJKOVIĆ Marta	CRO	51.9 10.4 10.0 10.7 10.5 10.3	104.4 10.3 10.6 10.7 10.8 10.1	9.6 10.7	145.8 10.2 10.9	9.7 9.5	186.0 10.6 10.4	207.0 10.4 10.6	10.3 10.2		227.5	
4	225	JEROVŠEK Klavdíja	SLO	50.4 10.2 9.7 9.7 10.8 10.0	102.9 10.8 10.0 10.7 10.2 10.8	123.5 10.6 10.0	143.6 9.6 10.5	164.4 10.3 10.5	185.2 10.6 10.2	10.2 10.4			205,8	
5	201	IVANOVA Maria	RUS	51.7 10.2 10.2 10.8 10.1 10.4	103.3 10.7 10.2 9.9 10.6 10.2	123.6 10.0 10.3	144.0 10.8 9.6	164.8 10.8 10.0	10.1 10.2				185.1	
6	202	BRATCHIKOVA Natalia	RUS	50.0 10.7 9.2 10.4 10.4 9.3	101.5 10.6 10.1 10.0 10.4 10.4	122.8 10.7 10.6	143.1 9.9 10.4	10.4 10.5					164.0	
7	220	LAZAREVIC Kristina	SRB	51.5 10.6 9.6 10.4 10.1 10.8	102.5 10.5 10.8 9.7 10.0 10.0	122.9 10.1 10.3	9.8 10.3						143.0	
8	222	KUHARIČ Urška	SLO	50.3 9.8 10.0 9.5 10.7 10.3	100.6 10.1 9.9 9.8 10.2 10.3	10.7 10.8							122.1	

Note

Please note that there are records equally achieved by several athletes and only the first to set the record is shown. Refer to the Records list on ISSF website: www.issf-sports.org

 Legend
 E8B3725B

 Bib No
 Bib Number
 Nat
 Nation
 Rk
 Rank

 Version of 12 JAN 2019, 18:04
 F000000IA1201190000.8000000.AR60W.0.001.pdf
 B54F
 6
 Page 1 of 1









OFFICIAL ISSF RESULTS PROVIDER



















MST RUŠE 2019 RESULTS 10m AIR RIFLE WOMEN Qualification



Ruše SAT 12 JAN 2019

			714-1-35-10	11 (77)	Legal			Ser	ies			400	Re
Rank	FP	Bib No	Name	Nat	Team	1	2	3	4	5	6	Total	m
1	7	219	ARSOVIC Andrea	SRB	Serbia	105.3	104.7	104.3	105.1	106.2	105.2	630.8	QI
2	16	220	LAZAREVIC Kristina	SRB	Serbia	104.5	104.6	105.3	105.2	104.0	102.5	626.1	QI
3	34	201	IVANOVA Maria	RUS		103.2	105.1	103.2	104.5	105.3	104.1	625.4	QF
4	10	221	DVORŠAK Živa	SLO	Slovenia	104.0	104.6	103.8	103.5	104.8	103.8	624.5	QF
5	6	225	JEROVŠEK Klavdija	SLO	Slovenia	104.4	104.3	102.6	104.2	105.2	103.7	624.4	Q
6	17	222	KUHARIČ Urška	SLO	Slovenia	103.4	103.6	103.0	104.6	103.6	105.5	623.7	QF
7	25	233	ZELJKOVIĆ Marta	CRO		101.4	105.0	105.3	104.7	104.9	102.1	623.4	QI
8	12	202	BRATCHIKOVA Natalia	RUS		103.1	102.7	104.5	104.3	104.2	104.2	623.0	QF
9	1	252	MISKOLCZI Julianna	HUN		104.7	104.6	104.2	103.6	101.8	103.6	622.5	Ċ
10	5	244	BENIKOVA Diana	SVK	Slovakia	104.0	104.9	102.0	104.5	103.3	103.2	621.9	6
11	27	234	VUKADIN Danijela	CRO		102.8	103.6	103.8	104.2	102.6	104.8	621.8	
12	30	231	MALIĆ Marija	SRB	Serbia	103.0	103.1	103.6	103.7	104.8	103.6	621.8	r.
13	44	245	HYBLEROVA Jana	SVK	Slovakia	104.0	104.9	102.4	103.6	103.8	103.0	621.7	
14	4	205	PEREC Tanja	CRO	Croatia	101.2	103.3	104.3	104.5	103.6	104.2	621.1	
15	32	217	PEJČIĆ Snježana	CRO	Croatia	104.8	104.3	102.7	101.6	103.7	104.0	621.1	
16	37	223	LUKIĆ Suzana	SLO		102.3	102.3	102.5	104.0	102.8	105.0	618.9	i,
17	14	249	MARKELJ Vesna	SLO		103.0	105.2	100.7	103.6	103.6	100.8	616.9	1
18	39	224	BENČINA Sonja	SLO		103.0	103.4	102.9	104.1	100.5	100.9	614.8	Ē.
19	29	232	PAVLIĆ Sandra	CRO		102.0	101.6	102.5	103.0	104.0	100.8	613.9	6
20	14	207	HANAK Gabriella	HUN		98.4	102.3	101.8	104.4	100.5	104.7	612.1	
21	20	242	GUSTIN Valentina	CRO	Croatia	104.3	105.2	104.5	94.1	102.5	101.3	611.9	61
22	41	246	SKOTKOVA Dominika	SVK	Slovakia	102.8	99.4	103.3	100.7	102.0	102.8	611.0	k.
23	11	206	BABIĆ Ivana	CRO		101.0	103.3	102.9	101.6	100.9	101.3	611.0	
24	13	208	ŠPINDLER Nuša	SLO		103.3	101.1	99.9	101.6	102.0	102.0	609.9	P
25	43	250	JUVAN Nina	SLO		102.0	99.9	102.5	99.0	100.7	100.4	604.5	

Protest Date / Time:

Summary

Number of athletes on this list: 25; Total number of athletes: 91; Total number of teams: 4

 Legend
 46D90514

 —
 Team Member Nation
 Bib No QF
 Bib Number QF Qualified for Finals
 FP Rem Rem Remarks
 Firing Point Remarks

 Version of 12 JAN 2019, 13:01
 Q000000IA1201190000.8000000.AR60W.0.001.pdf
 B54F
 6
 Page 1 of 2









OFFICIAL ISSF RESULTS PROVIDER



















MST RUŠE 2019 **RESULTS** 10m AIR RIFLE WOMEN **TEAM**



Ruše SAT 12 JAN 2019

Rank	Bib No	Name			Ser	ies			Total	Remarks
Kank	DID NO	Name	1	2	3	4	5	6	Total	Remarks
1		Serbia	312.8	312.4	313.2	314.0	315.0	311.3	1878.7	
	219	ARSOVIC Andrea	105.3	104.7	104.3	105.1	106.2	105.2	630.8	
	220	LAZAREVIC Kristina	104.5	104.6	105.3	105.2	104.0	102.5	626.1	
	231	MALIĆ Marija	103.0	103.1	103.6	103.7	104.8	103.6	621.8	
2		Slovenia	311.8	312.5	309.4	312.3	313.6	313.0	1872.6	
	221	DVORŠAK Živa	104,0	104.6	103.8	103.5	104.8	103.8	624.5	
	225	JEROVŠEK Klavdija	104.4	104.3	102.6	104.2	105.2	103.7	624.4	i.
	222	KUHARIČ Urška	103.4	103.6	103.0	104.6	103.6	105.5	623.7	
3		Slovakia	310.8	309.2	307.7	308.8	309.1	309.0	1854.6	(1)
	244	BENIKOVA Diana	104.0	104.9	102.0	104.5	103.3	103.2	621.9	i
	245	HYBLEROVA Jana	104.0	104.9	102.4	103.6	103.8	103.0	621.7	
	246	SKOTKOVA Dominika	102.8	99.4	103.3	100.7	102.0	102.8	611.0	1
4		Croatia	310.3	312.8	311.5	300.2	309.8	309.5	1854.1	
	205	PEREC Tanja	101.2	103.3	104.3	104.5	103.6	104.2	621.1	
	217	PEJČIĆ Snježana	104.8	104.3	102.7	101.6	103.7	104.0	621.1	
	242	GUSTIN Valentina	104.3	105.2	104.5	94.1	102.5	101.3	611.9	67

Protest Date / Time:

Number of athletes on this list: 12; Total number of athletes: 91; Total number of teams: 4

Legend 9B4D9CB1

Q000000TA1201190000.800000.AR60W.0.001.pdf Version of 12 JAN 2019, 13:01 B54F









OFFICIAL ISSF RESULTS PROVIDER



















MST RUŠE 2019 **FINAL RESULTS** 10m AIR PISTOL WOMEN



Ruše SAT 12 JAN 2019

Rk	Bib No	Name	Nat	1st Co Sta		2r	nd Com	petitio	n Stage	e - Elim	ination		Total	Remarks
1	20	ARUNOVIC Zorana	SRB	51.3 10.3 10.4 10.1 10.3 10.2	103.7 10.0 10.6 10.2 10.8 10.8	123.8 9.9 10.2	144.3 10.2 10.3	165.1 10.6 10.2	186.2 10.5 10.6	205.0 8.5 10.3	225.0 10.1 9.9	9.2 9.8	244.0	
2	1	BATSARASHKINA Vitalina	RUS	51.1 10.5 9.8 10.3 9.8 10.7	102.3 10.4 10.2 9.5 10.8 10.3	122.4 10.0 10.1	142.2 10.1 9.7	162.8 10.2 10.4	182.7 10.0 9.9	202.7 10.0 10.0	222.5 10.0 9.8	10.1 10.6	243.2	
3	4	KORSHUNOVA Ekaterina	RUS	9.0 9.5 8.6 9.8 10.2	97.8 10.5 10.1 9.8 10.4 9.9	116.7 10.1 8.8	138.0 10.9 10.4	158.3 10.1 10.2	179.2 10.6 10.3	199.3 9.6 10.5	10.4 10.1		219.8	
4	5	KONISHI Yukari	JPN	48.9 10.1 9.3 10.6 9.1 9.8	99.2 10.8 8.8 10.2 9.6 10.9	119.0 10.0 9.8	139.2 10.4 9.8	159.4 10.3 9.9	178.8 8.9 10.5	9.2 8.7			196.7	
5	39	MILOVANOVIĆ Jasmina	SRB	48.4 9.7 10.5 8.1 9.9 10.2	99.3 10.8 10.0 10.0 10.8 9.3	9.0 10.2	137.8 10.4 8.9	9.8 9.9	9.8 10.1				177.4	
6	2	LOMOVA Margarita	RUS	9.8 9.2 10.4 10.4 10.2	99.9 10.4 9.0 10.3 9.5 10.7	118.8 8.9 10.0	9.0 9.2	9.6 10.2					156.8	
7	21	MOMCILOVIC VELICKOVIC Bobana	SRB	51.1 10.4 10.0 10.0 10.7 10.0	98.1 9.3 8.9 9.1 9.9 9.8	117.0 10.0 8.9	8.9 10.8						136.7	
8	3	MEDVEDEVA Svetlana	RUS	9.8 10.6 9.1 9.2 9.4	97.0 10.6 9.2 10.2 9.2 9.7	10.2 9.5							116.7	so

Note

Please note that there are records equally achieved by several athletes and only the first to set the record is shown.

Refer to the Records list on ISSF website: www.issf-sports.org

Legend 5DB55BCA Rank Nation

Bib No SO Bib Number Athlete eliminated by Shoot-off for tie F000000IA1201190000.8000000.AP60W.0.001.pdf Version of 12 JAN 2019, 16:18









OFFICIAL ISSF RESULTS PROVIDER



















MST RUŠE 2019 RESULTS 10m AIR PISTOL WOMEN Qualification



Ruše SAT 12 JAN 2019

D.	F2	Dik N	Nie	NI = 4	T-1207			Serie	s			7-6-1	Re
Rank	FP	Bib No	ivame	Nat	Team	1	2	3	4	5	6	Total	m
1	10	1	BATSARASHKINA Vitalina	RUS	Russia	96	97	98	98	98	99	586-20x	QF
2	28	3	MEDVEDEVA Svetlana	RUS		96	96	96	96	96	97	577-16x	QF
3	2	21	MOMCILOVIC VELICKOVIC Bobana	<u>SRB</u>	Serbia	94	98	95	97	95	96	575-21x	QF
4	6	20	ARUNOVIC Zorana	SRB	Serbia	96	94	96	98	97	94	575-17x	QF
5	36	5	KONISHI Yukari	JPN	Japan	93	94	96	96	96	97	572-17x	QF
6	21	39	MILOVANOVIĆ Jasmina	SRB	Serbia	95	95	95	94	96	97	572-16x	QF
7	38	4	KORSHUNOVA Ekaterina	RUS	Russia	94	94	95	96	97	95	571-15x	QF
8	7	2	LOMOVA Margarita	RUS	Russia	96	94	93	94	95	97	569-16x	QF
9	34	10	SIKE Renata	HUN		93	97	98	95	95	91	569-14x	1
10	33	32	OMAZIĆ Matea	CRO	Croatia	97	96	96	95	90	91	565-14x	5
11	23	8	SATO Akiko	<u>JPN</u>	Japan	93	94	93	92	95	95	562-17x	1
12	4	7	ZAITSU Mika	JPN		94	93	94	95	91	95	562-15x	ig-
13	25	25	TKALEC Jagoda	SLO		93	92	93	91	97	96	562-14x	:
14	31	26	SMOLIČ Klara	SLO	Slovenia	91	95	94	93	93	95	561-13x	1
15	44	6	YAMADA Satoko	JPN	Japan	98	93	96	92	91	91	561-13x	2
16	40	9	HLEBEC Zlatka	CRO	Croatia	94	92	93	96	89	96	560-18x	ľ
17	35	11	SULJIČ Sabina	SLO		92	92	94	93	95	91	557- 7x	
18	5	27	RAUŠL Majda	SLO		92	93	93	92	94	91	555- 6x	į.
19	30	19	SILADJEV Marija	CRO		88	89	95	94	94	94	554-12x	d:
20	32	12	KLEMENKO Polina	AUT		92	98	92	89	87	93	551- 7x	
21	24	14	SKELEDŽIJA Lana	CRO		86	89	92	96	91	95	549-12x	bil.
22	9	33	MAROVIĆ Marija	CRO	Croatia	94	92	90	91	88	94	549- 8x	Ď:
23	29	17	ZIMPER Lisa	AUT		89	93	89	95	93	87	546-10x	
24	39	18	VODEB Katja	SLO		88	90	93	87	93	94	545- 9x	
25	1	24	BOLA UJČIČ Denis	SLO		94	90	91	90	88	90	543- 7x	
26	42	15	KOZUMPLIK Valentina	CRO		92	88	90	95	84	93	542-10x	
27	18	40	SUNARA Tina	CRO		92	88	83	88	92	88	531- 7x	
28	21	38	DJORDJEVIĆ Tamara	SRB		93	85	90	87	86	85	526- 6x	e e

Protest Date / Time:

Summary

Number of athletes on this list: 28; Total number of athletes: 91; Total number of teams: 4

 Legend
 8285726B

 — Nat
 Team Member Nation
 Bib No QF
 Bib Number QF
 FP Qualified for Finals
 FP Rem
 Firing Point Remarks

 Version of 12 JAN 2019, 13:18
 Q0000001A1201190000.80000000.AP60W.0.001.pdf
 B54F
 2
 Page 1 of 2



























MST RUŠE 2019 **RESULTS** 10m AIR PISTOL WOMEN TEAM



Ruše SAT 12 JAN 2019

Rank	Bib No	Nome			Serie	es			Total	Remarks
cank	BID NO	Name	-1	2	3	4	5	6	lotai	Remarks
1		Russia	286	285	286	288	290	291	1726-51x	
	1	BATSARASHKINA Vitalina	96	97	98	98	98	99	586-20x	
	4	KORSHUNOVA Ekaterina	94	94	95	96	97	95	571-15x	
	2	LOMOVA Margarita	96	94	93	94	95	97	569-16x	
2		Serbia	285	287	286	289	288	287	1722-54x	
	21	MOMCILOVIC VELICKOVIC Bobana	94	98	95	97	95	96	575-21x	
	20	ARUNOVIC Zorana	96	94	96	98	97	94	575-17x	
	39	MILOVANOVIĆ Jasmina	95	95	95	94	96	97	572-16x	
3		Japan	284	281	285	280	282	283	1695-47x	
	5	KONISHI Yukari	93	94	96	96	96	97	572-17x	
	8	SATO Akiko	93	94	93	92	95	95	562-17x	
	6	YAMADA Satoko	98	93	96	92	91	91	561-13x	
4		Croatia	285	280	279	282	267	281	1674-40x	
	32	OMAZIĆ Matea	97	96	96	95	90	91	565-14x	
	9	HLEBEC Zlatka	94	92	93	96	89	96	560-18x	
	33	MAROVIĆ Marija	94	92	90	91	88	94	549- 8x	
5		Slovenia	277	278	278	275	275	276	1659-26x	
	26	SMOLIČ Klara	91	95	94	93	93	95	561-13x	
	27	RAUŠL Majda	92	93	93	92	94	91	555- 6x	
	24	BOLA UJČIČ Denis	94	90	91	90	88	90	543- 7x	

Protest Date / Time:

Summary

Number of athletes on this list: 15; Total number of athletes: 91; Total number of teams: 5

Legend DF8DFA3B

Q000000TA1201190000.8000000.AP60W.0.001.pdf Version of 12 JAN 2019, 13:25





























MST RUŠE 2019 **FINAL RESULTS** 10m AIR RIFLE MEN JUNIOR

puml

Ruše SAT 12 JAN 2019



	Bib No	Name	Nat	at 1st Comp. Stage		2nd Competition Stage - Elimination							Total	Remarks
1 347		PEKLER Zalan	HUN	52.3 10.8 10.4 10.3 10.4 10.4	0.4 10.9 0.3 9.8 0.4 10.1	2 10.6 9 10.3 8		165.2 10.2 10.2	186.4 10.7 10.5	207.4 10.7 10.3	228.0 10.3 10.3	10.0 9.7	247.7	
2	318	ŠTRBENAC Luka	CRO	52.1 10.4 10.4 10.1 10.7 10.5	102.9 10.0 9.8 10.5 10.1 10.4	122.7 10.1 9.7	143.1 10.5 9.9	9.9 9.7	9.8 10.5	203.1 10.2 9.9	9.8 10.2	10.3 10.7	244.1	
3	329	SOČIČ Jure	SLO	49.3 9.8 10.0 9.8 9.1 10.6	100.5 10.4 10.7 9.8 10.6 9.7	120.9 9,9 10.5	9.7 9.7	160.4 10.2 9.9	181.9 10.8 10.7	202.4 10.4 10.1	9:3 10:3		222.0	
	327	KLOPČIČ Nejc	SLO	50.3 10.7 10.7 9.9 9.5 9.5	101.6 10.1 10.8 10.1 10.2 10.1	121.1 10.0 9.5	141.3 10.0 10.2	162.0 10.3 10.4	182.2 10.0 10.2	10.3 9.7			202.2	-
	336	SIKAVICA Josip	CRO	49.4 9.7 9.8 10.7 10.6 8.6	99.7 9.5 10.3 9.9 10.1 10.5	120.0 10.1 10.2	141.0 10.5 10.5	9.7 10.4	10.1 10.4				181.6	
	349	ŽIVČIČ Tin	CRO	49.7 9.8 9.5 9.8 10.7 9.9	9.7 10.1 10.3 10.0 10.5	119.9 10.1 9.5	9.6 9.9	9.9 9.9					159.2	t .
,	353	RAŠPERGER Filip	CRO	46.4 10.7 9.8 9.5 7.9 8.5	97.4 10.0 10.3 10.2 9.9 10.6	9.5 10.1	10.3 10.2						137.5	
3	345	VOJTKO Roman	SVK	48.5 10.7 9.2 9.1 10.4 9.1	97.2 10.1 9.0 10.3 9.6 9.7	9,6 10.0							116.8	

Note
Please note that there are records equally achieved by several athletes and only the first to set the record is shown. Refer to the Records list on ISSF website: www.issf-sports.org

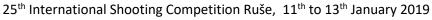
2B258D2E Bib Number Version of 12 JAN 2019, 18:56 F100000IA1201190000.1000000.AR60J.0.001.pdf B54F Page 1 of 1





























MST RUŠE 2019 RESULTS 10m AIR RIFLE MEN JUNIOR Qualification



Ruše SAT 12 JAN 2019

Rank	FP	Bib No	Name	Nat	Team	THE P	3.00	Re					
						1	2	3	4	5	6	Total	m
1	29	336	SIKAVICA Josip	CRO	Croatia	102.7	104.0	103.8	102.3	103.7	104.0	620.5	QI
2	27	347	PEKLER Zalan	HUN		102.9	102.1	102.4	103.7	103.4	103.7	618.2	QF
3	2	349	ŽIVČIČ Tin	CRO	Croatia	102.5	101.4	102.7	102.5	102.8	104.4	616.3	QF
4	9	327	KLOPČIČ Nejc	SLO	Slovenia	103.6	102.4	103.3	101.0	102.9	102.5	615.7	QF
5	25	345	VOJTKO Roman	SVK		100.2	101.9	102.3	103.5	102.9	104.3	615.1	QF
6	20	318	ŠTRBENAC Luka	CRO	Croatia	101.5	102.1	102.9	102.4	101.2	104.1	614.2	Q
7	45	353	RAŠPERGER Filip	CRO		100.1	104.2	100.4	103.4	102.9	101.3	612.3	QF
8	1	329	SOČIČ Jure	SLO	Slovenia	102.8	102.6	102.0	101.5	100.6	100.5	610.0	QF
9	19	330	LUKIĆ Luka	SLO	Slovenia	103.6	101.3	100.8	102.2	99.8	101.3	609.0	C.
10	33	344	MARTON Timotej	SVK		99.7	101.2	100.1	100.8	103.0	104.1	608.9	C
11	46	328	LUŽAR Blaž	SLO		100.1	102.2	101.9	98.8	103.1	102.1	608.2	
12	16	355	KUŠAR Jernej	SLO		103.5	100.5	101.8	99.5	101.0	101.5	607.8	i.
13	8	319	ČUTURA Vito	CRO		100.2	99.9	101.3	102.2	101.8	101.6	607.0	(i, -
14	38	307	JAMBREUŠ Luka	CRO		103.3	100.5	100.3	97.4	97.7	100.7	599.9	

Protest Date / Time:

Summary

Number of athletes on this list: 14; Total number of athletes: 135; Total number of teams: 2

 Legend
 Bib No
 Bib Number
 FP Firing Point Remarks

 Nat
 Nation
 QF
 Qualified for Finals
 Rem
 Remarks

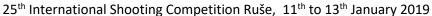
 Version of 12 JAN 2019, 15:02
 Q100000IA1201190000.1000000.AR60J.0.001.pdf
 B54F
 7
 Page 1 of 2





























MST RUŠE 2019 **RESULTS** 10m AIR RIFLE MEN JUNIOR TEAM



Ruše SAT 12 JAN 2019

Davi.	Die Na	Name		Takal						
капк	BID NO		1	2	3	4	5	6	Total	Remarks
1		Croatia	306.7	307.5	309.4	307.2	307.7	312.5	1851.0	
	336	SIKAVICA Josip	102.7	104.0	103.8	102.3	103.7	104.0	620.5	
	349	ŽIVČIČ Tin	102.5	101.4	102.7	102.5	102.8	104.4	616.3	
	318	ŠTRBENAC Luka	101.5	102.1	102.9	102.4	101.2	104.1	614.2	C.
2		Slovenia	310.0	306.3	306.1	304.7	303.3	304.3	1834.7	
	327	KLOPČIČ Nejc	103.6	102.4	103.3	101.0	102.9	102.5	615.7	
	329	SOČIČ Jure	102.8	102.6	102.0	101.5	100.6	100.5	610.0	
	330	LUKIĆ Luka	103.6	101.3	100.8	102.2	99.8	101.3	609.0	

Protest Date / Time:

Summary

Number of athletes on this list: 6; Total number of athletes: 135; Total number of teams: 2

52FF02B1 Bib Number Bib No Q100000TA1201190000.1000000.AR60J.0.001.pdf Version of 12 JAN 2019, 14:59









25th International Shooting Competition Ruše, 11th to 13th January 2019

















Page 1 of 1



MST RUŠE 2019 **FINAL RESULTS** 10m AIR PISTOL MEN JUNIOR



Ruše SAT 12 JAN 2019

₹k	Bib No	Name	Nat	1st Co Stag		21	nd Com	petitio	n Stage	e - Elim	ination		Total	Remarks
1	112	NAGY Mate	HUN	9.7 9.2 10.2 9.5 10.5 10.3	97.2 8.8 9.7 9.6 9.8 9.6	117.4 10.4 9.8	137.3 10.1 9.8	156.1 9.4 9.4	175.0 9.5 9.4	193.5 9.7 8.8	212.3 8.8 10.0	9.5 9.2	231.0	
2	149	BUTKOVIĆ Borna	CRO	9.2 10.3 9.9 9.6 9.3	97.9 10.5 9.1 10.4 10.8 8.8	9.8 10.2	136.1 8.3 9.9	153.6 9.8 7.7	170.2 8.7 7.9	190.6 10.6 9.8	211.0 10.2 10.2	10.0 8.4	229.4	
3	150	ĆELIĆ Leon Luka	CRO	44.4 6.5 10.1 9.7 9.2 8.9	93.0 10.8 9.6 8.4 9.6 10.2	110.7 8,3 9,4	129.9 10.7 8.5	9.2 10.1	168.4 10.1 9.1	9:2 9:4	8.4 9.1		204.5	
	142	SLAK Amadej	SLO	45.5 8.5 10.5 9.3 8.9 8.3	92.5 9.0 10.2 8.7 9.4 9.7	109.7 8.6 8.6	128.9 9.9 9.3	9.5 10.6	9.2 9.6	8.5 8.8			185.1	
	151	ZADRAVEC Filip	CRO	7.8 10.1 8.8 7.5 10.7	91.2 9.1 10.4 9.2 9.8 7.8	111.2 10.0 10.0	129.8 10.1 8.5	9.5 9.5	9.3 8.3				166.4	
5	116	ČAJKO TOPIĆ Ivor	CRO	49.3 10.0 10.3 10.1 10.1 8.8	94.0 9.3 8.5 9.0 9.7 8.2	7.0 10.3	9.7 8.6	9.6 7.4					146.6	
	135	GMAJNIČ Anže	SLO	9.3 7.7 8.5 9.9 6.9	90.6 8.9 9.8 8.7 10.4 10.5	9.3 7.9	9.1 9.3						126.2	
3	117	ADAM Božidar	CRO	8.8 0.0 0.0 0.0	9.3 6.6 8.9 10.6 10.8	10.0 10.5							75.5	

Note
Please note that there are records equally achieved by several athletes and only the first to set the record is shown.
Refer to the Records list on ISSF website, www.issf-sports.org

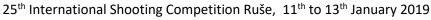
Legend 8EA324B1 F100000IA1201190000.10000000.AP60J.0.001.pdf Page 1 of 1





























MST RUŠE 2019 RESULTS 10m AIR PISTOL MEN JUNIOR Qualification



Ruše SAT 12 JAN 2019

Rank 1	FP	Bib No		81-4	+0000			Serie	S			T-4-1	Re
1			Name	Nat	Team	1	2	3	4	5	6	Total	m
	13	149	BUTKOVIĆ Borna	CRO	Croatia	95	96	96	95	90	94	566-15x	QI
2	37	150	ĆELIĆ Leon Luka	CRO	Croatia	96	95	90	91	95	93	560-11x	QF
3	40	112	NAGY Mate	HUN		90	93	96	94	94	92	559- 8x	QF
4	41	142	SLAK Amadej	SLO		91	88	92	91	94	94	550- 8x	QI
5	17	135	GMAJNIČ Anže	SLO	Slovenia	89	93	90	90	90	90	542- 5x	QF
6	11	151	ZADRAVEC Filip	CRO	Croatia	89	92	91	89	91	89	541- 7x	Q
7	4	117	ADAM Božidar	CRO		87	90	91	89	89	91	537- 7x	QF
8	16	116	ČAJKO TOPIĆ Ivor	CRO		92	86	89	86	93	86	532- 8x	Q
9	39	131	ŠPIRELJA Luka	CRO		88	87	86	88	91	92	532- 2	C
10	13	137	KECELJ Matija	SLO		86	86	88	91	84	90	525- 3	x
11	3	136	CELEC Domen	SLO	Slovenia	94	88	89	89	86	79	525- 3	X
12	23	138	LUKEŽ Timon	SLO	Slovenia	83	88	84	87	83	86	511- 5>	
13	1	147	HRIBAR Jan	SLO		80	87	85	81	87	83	503- 5>	

Protest Date / Time:

Summary

Number of athletes on this list: 13; Total number of athletes: 90; Total number of teams: 2

 Legend
 AB38BCC18

 —
 Team Member Nation
 Bib No QF
 Bib Number Qualified for Finals
 FP Rem
 Firing Point Remarks

 Version of 12 JAN 2019, 11:18
 Q100000IA1201190000.10000000.AP60J.0.001.pdf
 B54F
 3
 Page 1 of 1



























MST RUŠE 2019 RESULTS 10m AIR PISTOL MEN JUNIOR TEAM



Ruše SAT 12 JAN 2019

	DO: 10	6.0.7	- 1		Serie	es			Tokal	Describe
Rank	Bib No	Name	1	2	3	4	5	6	Total	Remarks
1		Croatia	280	283	277	275	276	276	1667-33x	
	149	BUTKOVIĆ Borna	95	96	96	95	90	94	566-15x	Ĺ
	150	ĆELIĆ Leon Luka	96	95	90	91	95	93	560-11x	
	151	ZADRAVEC Filip	89	92	91	89	91	89	541- 7x	
2		Slovenia	266	269	263	266	259	255	1578-13	¢
	135	GMAJNIČ Anže	89	93	90	90	90	90	542- 5	x
	136	CELEC Domen	94	88	89	89	86	79	525- 3	x
	138	LUKEŽ Timon	83	88	84	87	83	86	511- 5	x

Protest Date / Time:

Summary

Number of athletes on this list: 6; Total number of athletes: 90; Total number of teams: 2

 Legend
 8221C7D4

 Bib No
 Bib Number

Version of 12 JAN 2019, 11:19 Q100000TA1201190000.10000000.AP60J.0.001.pdf B54F 3 Page 1 of 1





























MST RUŠE 2019 FINAL RESULTS 10m AIR RIFLE WOMEN JUNIOR



Ruše SAT 12 JAN 2019

Rk	Bib No	Name	Nat	1st Co Sta		21	nd Con	petitio	n Stag	e - Elim	ination		Total	Remarks
1	228	ŽNIDARIČ Nuša	SLO	50.7 9.4 10.4 10.6 10.3 10.0	101.6 10.5 10.2 9.6 10.5 10.1	120.8 9.5 9.7	142.1 10.8 10.5	163.0 10.5 10.4	183.6 10.3 10.3	204.8 10.8 10.4	225.6 10.4 10.4	10.5 10.3	246.4	
2	216	HERCEG Estera	CRO	50.3 10.1 10.3 9.6 10.1 10.2	101.9 10.2 10.2 10.6 10.4 10.2	122.4 10.4 10.1	143.0 10.3 10.3	163.0 10.2 9.8	183.4 10.2 10.2	204.1 10.5 10.2	224.8 10.4 10.3	9.6 9.2	243.6	
3	229	HRAŠOVEC Urška	SLO	51.4 10.1 10.4 10.3 9.8 10.8	103.6 10.9 10.5 10.5 10.4 9.9	9.7 9.7	143.4 10.0 10.4	163.1 10.1 9.6	183.1 9.3 10.7	203.0 9.8 10.1	10.4 10.2		223.6	
4	247	BAJOS Gitta	HUN	9.8 10.4 10.7 10.6 9.9	101.2 10.4 9.1 10.5 9.6 10.2	121.6 9.7 10.7	141.2 10.1 9.5	161.5 10.2 10.1	181.3 10.5 9.3	10.4 10.5			202.2	
5	235	URBAS Amadea	CRO	49.1 9.4 9.9 10.3 10.1 9.4	99.9 9.9 10.5 9.8 10.5 10.1	120.1 10.1 10.1	9.8 10.4	161.4 10.6 10.5	9.0 10.5				180.9	
6	226	PREZELJ Naja	SLO	48.8 10.5 10.8 9.4 9.5 8.6	99.9 10.6 10.1 10.4 10.0 10.0	119.9 9.4 10.6	140.4 10.1 10.4	9.9 10.1					160.4	
7	248	KISS Eva	HUN	49.6 9.8 10.1 9.1 10.4 10.2	100.8 10.8 9.4 10.5 10.6 9.9	120.3 10.3 9.2	10.1 9.6						140.0	
8	239	LEMO Iva	CRO	9.0 9.9 10.7 8.1 9.4	94.9 9.2 9.9 9.5 9.8 9.4	9.6 9.9							114.4	

Note

Please note that there are records equally achieved by several athletes and only the first to set the record is shown. Refer to the Records list on ISSF website: www.issf-sports.org

 Legend
 5442B3DB

 Bib No
 Bib Number
 Nat
 Nation
 Rk
 Rank

 Version of 12 JAN 2019, 18:05
 F000000IA1201190000.2000000.AR60WJ.0.001.pdf
 B54F
 8
 Page 1 of 1









OFFICIAL ISSF RESULTS PROVIDER



















MST RUŠE 2019 RESULTS 10m AIR RIFLE WOMEN JUNIOR Qualification



Ruše SAT 12 JAN 2019

D. L		DIE NO	Kirana	Mag	+1.11			Ser	ies			7-4-1	Re
Rank	FP	Bib No	Name	Nat	Team	1	2	3	4	5	6	Total	m
1	35	247	BAJOS Gitta	HUN		104.6	102.2	101,9	103.7	104.5	104.1	621.0	QI
2	31	229	HRAŠOVEC Urška	SLO	Slovenia	104.4	104.2	102.7	103.4	102.6	101.5	618.8	QI
3	38	235	URBAS Amadea	CRO	Croatia I	105.1	101.8	101.9	101.5	103.7	103.3	617.3	QI
4	8	228	ŽNIDARIČ Nuša	SLO	Slovenia	102.6	103.7	101.6	103.5	104.0	101.9	617.3	QI
5	36	216	HERCEG Estera	CRO	Croatia I	102.4	103.1	102.8	100.8	104.4	103.2	616.7	QI
6	15	226	PREZELJ Naja	SLO	Slovenia	101.2	99.9	103.5	102.7	103.6	102.9	613.8	Q
7	18	239	LEMO Iva	CRO	Croatia II	99.3	103.1	102.5	102.2	102.8	102.5	612.4	QI
8	46	248	KISS Eva	HUN		102.1	101.4	102.4	102.9	101.1	102.3	612.2	Q
9	9	218	GLAD Melanie	CRO	Croatia I	103.2	100.7	100.6	101.7	102.8	101.7	610.7	
10	23	240	ANTOLIĆ Dorotea	CRO	Croatia II	100.3	103.8	103.6	100.7	100.6	100.8	609.8	,
11	33	230	FEVŽER Katarina	SLO		102.4	103.4	104.4	100.6	98.2	100.5	609.5	i
12	26	238	SLAK Sara	SLO		101.0	99.0	102.7	102,5	103.4	100.2	608.8	1
13	42	241	HRŠAK Iva	CRO	Croatia II	102.6	101.5	101.1	102.4	102.1	98.9	608.6	j
14	15	215	PLAVČIĆ Ivona	CRO		99.2	99.1	100.5	101.9	100.7	103.7	605.1	
15	40	236	MILANOVIĆ Klara	CRO		101.3	99.5	100.7	101.6	100.7	99.9	603.7	
16	28	237	KOLENC Olja	SLO		100.5	100.6	102.1	99.2	99.5	101.2	603.1	
17	2	243	MATASIĆ Kristina	CRO		99.3	99.7	100.2	102.8	101.6	99.2	602.8	,
18	24	227	KOSI Antonija	SLO		100.5	102.4	99.8	102.0	99.9	97.8	602.4	ļ
19	45	251	BRAČUN Alja	SLO		97.6	101.4	103.1	100.4	97.9	101.9	602.3	;
20	3	203	RUTNIK Špela	SLO		99.3	99.9	101.3	100.5	102.5	98.5	602.0).
21	19	210	STAJNKO Brina	SLO		98.6	96.9	100.3	100.1	99.4	101.4	596.7	

Protest Date / Time:

Summary

Number of athletes on this list: 21; Total number of athletes: 91; Total number of teams: 3

 Legend
 6CF974F7

 — Nat
 Team Member Nation
 Bib No QF
 Bib Number Qualified for Finals
 FP Rem
 Firing Point Remarks

 Version of 12 JAN 2019, 13:04
 Q000000IA1201190000.2000000.AR60WJ.0.001.pdf
 B54F
 8
 Page 1 of 2



























MST RUŠE 2019 RESULTS 10m AIR RIFLE WOMEN JUNIOR TEAM



Ruše SAT 12 JAN 2019

Danie	Dile No	O. C. C.			Ser	ies			Takal	
Rank	Bib No	Name	1	2	3	4	5	6	Total	Remarks
1		Slovenia	308.2	307.8	307.8	309.6	310.2	306.3	1849.9	
	229	HRAŠOVEC Urška	104.4	104.2	102.7	103.4	102.6	101.5	618.8	1;
	228	ŽNIDARIČ Nuša	102.6	103.7	101.6	103.5	104.0	101.9	617.3	
	226	PREZELJ Naja	101.2	99.9	103.5	102.7	103.6	102.9	613.8	
2		Croatia I	310.7	305.6	305.3	304.0	310.9	308.2	1844.7	
	235	URBAS Amadea	105.1	101.8	101.9	101.5	103.7	103.3	617.3	
	216	HERCEG Estera	102.4	103.1	102.8	100.8	104.4	103.2	616.7	16
	218	GLAD Melanie	103.2	100.7	100.6	101.7	102.8	101.7	610.7	
3		Croatia II	302.2	308.4	307.2	305.3	305.5	302.2	1830.8	
	239	LEMO Iva	99,3	103.1	102.5	102.2	102.8	102.5	612.4	L.
	240	ANTOLIĆ Dorotea	100.3	103.8	103.6	100.7	100.6	100.8	609.8	
	241	HRŠAK Iva	102.6	101.5	101.1	102.4	102.1	98.9	608.6	

Protest Date / Time:

Summary

Number of athletes on this list: 9; Total number of athletes: 91; Total number of teams: 3

Legend Bib No Bib Number Bib Number

Version of 12 JAN 2019, 13:04 Q00000TA1201190000.2000000.AR60WJ.0.001.pdf B54F 8









25th International Shooting Competition Ruše, 11th to 13th January 2019

















Page 1 of 1



MST RUŠE 2019 **FINAL RESULTS** 10m AIR PISTOL WOMEN JUNIOR



Ruše SAT 12 JAN 2019

Rk	Bib No	Name	Nat	1st Co Stag		2r	nd Com	petitio	n Stage	e - Elim	ination		Total	Remarks
1	28	PREZELJ Anja	SLO	47.9 10.4 10.6 8.8 8.5 9.6	96.9 10.4 8.8 9.3 10.3 10.2	115.5 10.2 8.4	134.5 10.6 8.4	155.5 10.7 10.3	174.5 9.3 9.7	192.9 8,6 9.8	213.4 10.0 10.5	10.2	233.9	
2	36	ŠTRBAC Marijana Matea	CRO	9.3 10.0 8.2 8.9 7.9	9.7 8.1 9.2 7.9 10.0	9.3 10.0	9.7 10.1	148.5 10.1 10.1	168.6 10.0 10.1	9.5 9.6	9.3 10.0	10.0 10.6	227.6	
3	30	SRPČIČ Pia	SLO	8.8 8.7 10.0 8.3 9.4	94.7 10.2 8.6 10.4 10.2 10.1	113.7 8.8 10.2	9,1 9,2	149.7 8.5 9.2	168.5 8.7 10.1	9.5 9.8	9.2 8.9		205.9	
4	29	ŠČURI Sara	SLO	46.9 10.5 8.8 9.4 8.8 9.4	93.2 9.9 8.8 9.9 8.9 8.8	9.6 9.5	129.5 8.3 8.9	9.0 9.5	165.5 7.3 10.2	9.6 9.7			184.8	
5	31	BOGŠA Nina	SLO	44.8 8.9 8.6 10.0 8.4 8.9	92.1 9.4 9.6 9.9 8.5 9.9	9.6 7.8	129.4 9.3 10.6	147.7 8.6 9.7	8.3 8.6				164.6	
6	16	GOSCH Corina	AUT	49.3 10.6 8.9 9.5 10.1 10.2	94.1 9.9 9.7 8.4 7.3 9.5	110.5 8.8 7.6	9.2 9.2 9.2	9.8 8.9					147.6	
7	35	KUZMAN Maja	CRO	9.8 10.0 9.2 6.3 9.6	91.8 10.5 8.6 9.4 8.3 10.1	109.2 8.4 9.0	10.0						127.9	
8	23	ŠPIRELJA Lana	CRO	9.0 10.5 8.5 9.1 8.6	89.5 8.6 8.5 9.8 9.1 7.8	9.0 8.8							107.3	

Please note that there are records equally achieved by several athletes and only the first to set the record is shown. Refer to the Records list on ISSF website: www.issf-sports.org

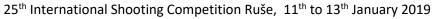
Legend 8A489E27 Bib No Bib Number Version of 12 JAN 2019, 16:18 F000000IA1201190000.20000000.AP60WJ.0.001.pdf B54F Page 1 of 1





























MST RUŠE 2019 RESULTS 10m AIR PISTOL WOMEN JUNIOR Qualification



Ruše SAT 12 JAN 2019

Dank	FP	Dile Ne	Manage	Net	-			Serie	s			Takal	Re
Rank	FP	Bib No	Name	Nat	Team	1	2	3	4	5	6	Total	m
1	46	36	ŠTRBAC Marijana Matea	CRO	Croatia	94	94	94	97	98	89	566-13x	Q
2	45	28	PREZELJ Anja	SLO	Slovenia	96	94	93	96	92	90	561-11x	Q
3	27	35	KUZMAN Maja	CRO	Croatia	90	96	95	89	90	92	552- 9x	Q
4	22	23	ŠPIRELJA Lana	CRO	Croatia	86	90	92	91	94	97	550- 8x	Q
5	37	29	ŠČURI Sara	SLO	Slovenia	94	89	89	93	91	93	549-13x	C
6	41	31	BOGŠA Nina	SLO		92	90	87	93	92	93	547- 8x	C
7	26	16	GOSCH Corina	AUT		86	87	92	93	92	91	541- 4x	C
8	43	30	SRPČIČ Pia	SLO	Slovenia	89	91	94	85	84	86	529- 7x	C
9	8	22	MARTINOVIĆ Nadja	SRB		87	94	86	85	86	89	527- 8x	
10	3	34	ĆUBELIĆ Vladka	CRO		86	82	85	83	93	85	514- 8x	

Protest Date / Time:

Number of athletes on this list: 10; Total number of athletes: 45; Total number of teams: 2

Legend A368F3F5 Team Member Nation Firing Point Remarks Nat Qualified for Finals Q000000IA1201190000.20000000.AP60WJ.0.001.pdf B54F

Version of 12 JAN 2019, 09:43

MEGA-METAL



OFFICIAL ISSF RESULTS PROVIDER

25th International Shooting Competition Ruše, 11th to 13th January 2019







ZAVAROVALNICA













MST RUŠE 2019 RESULTS 10m AIR PISTOL WOMEN JUNIOR TEAM



Ruše SAT 12 JAN 2019

DI-	Dile No	State -			Serie	es			T-4-1	
Rank	Bib No	Name	1	2	3	4	5	6	Total	Remarks
1		Croatia	270	280	281	277	282	278	1668-30x	
	36	ŠTRBAC Marijana Matea	94	94	94	97	98	89	566-13x	
	35	KUZMAN Maja	90	96	95	89	90	92	552- 9x	
	23	ŠPIRELJA Lana	86	90	92	91	94	97	550- 8x	C.
2		Slovenia	279	274	276	274	267	269	1639-31x	
	28	PREZELJ Anja	96	94	93	96	92	90	561-11x	C
	29	ŠČURI Sara	94	89	89	93	91	93	549-13x	
	30	SRPČIČ Pia	89	91	94	85	84	86	529- 7x	

Protest Date / Time:

Summary

Number of athletes on this list: 6; Total number of athletes: 45; Total number of teams: 2

 Legend
 91AB7387

 Bib No
 Bib Number

Version of 12 JAN 2019, 09:37 Q000000TA1201190000.20000000.AP60WJ.0.001.pdf B54F 4 Page 1 of 1



























GRAND PRIX RUŠE 2019 FINAL RESULTS 10m AIR RIFLE MEN



Ruše SUN 13 JAN 2019

Rk	Bib No	Name	Nat	1st Co Stag		2r	nd Com	petitio	n Stage	e - Elim	ination		Total	Remarks
1	356	PENI Istvan	HUN	52.0 10.0 10.7 10.6 10.5 10.2	103.2 10.3 10.0 10.3 10.3 10.3	124.0 10.6 10.2	145.0 10.4 10.6	166.3 10.9 10.4	187.6 10.7 10.6	208.1 10.2 10.3	229.4 10.5 10.8	10.8 10.6	250.8	Â
2	333	SEBIĆ Milenko	SRB	51.6 9.8 10.4 10.5 10.3 10.6	9.9 10.8 10.3 10.7 10.5	124.6 10.2 10.6	145.2 10.4 10.2	166.2 10.3 10.7	187.1 10.6 10.3	208.3 10.7 10.5	228.7 10.7 9.7	10.4	249.6	
3	347	PEKLER Zalan	HUN	52.1 10.5 10.6 10.1 10.1 10.8	103.3 10.5 10.4 9.8 10.6 9.9	124.7 10.8 10.6	145.4 10.7 10.0	166.0 10.7 9.9	187.0 10.6 10.4	207.0 10.0 10.0	9.8 10:3		227.1	
4	357	SOMOGYI Peter	HUN	52.8 10.6 10.5 9.9 10.9	104.1 10.3 10.4 10.3 10.1 10.2	124.8 10.2 10.5	145.5 10.2 10.5	166.0 10.0 10.5	186.5 10.4 10.1	10.1 10.3			206.9	
5	322	STEFANOVIC Milutin	SRB	51.3 10.0 10.6 10.6 10.4 9.7	103.7 10.4 10.4 10.4 10.8 10.4	124.9 10.5 10.7	145.6 10.1 10.6	9.7 10.1	10.6 10.0				186.0	
6	334	GORŠA Petar	CRO	51.5 10.7 10.8 10.3 10.3 9.4	103.6 10.6 10.0 10.3 10.7 10.5	124.0 10.4 10.0	145.2 10.7 10.5	10.1 9.8					165.1	
7	310	MARIČIĆ Miran	CRO	51.1 10.6 10.6 9.9 9.7 10.3	102.0 10.4 9.9 10.1 10.3 10.2	123,3 10.7 10.6	10.6 10.0						143.9	
8	335	ČERINA Marin	CRO	49.6 10.7 10.2 9.1 9.9 9.7	101.3 10.2 10.6 10.8 9.6 10.5	10.5 10.7							122.5	

Note
Please note that there are records equally achieved by several athletes and only the first to set the record is shown.
Refer to the Records list on ISSF website: www.issf-sports.org

Legend 7A693692 Bib No

F100000IA1301190000.400000.AR60.0.001.pdf Version of 13 JAN 2019, 20:31 B54F Page 1 of 1



























GRAND PRIX RUŠE 2019 RESULTS 10m AIR RIFLE MEN Qualification



Ruše SUN 13 JAN 2019

David.		Dik M	N	6.2	-5.25	3		Ser	ies			7.44	Re
Rank	FP	BID NO	Name	Nat	Team	1	2	3	4	5	6	Total	m
1	44	356	PENI Istvan	HUN		104.4	104.4	106.1	105.3	105.5	106.3	632.0	QI
2	40	334	GORŠA Petar	CRO	Croatia	105.6	103.9	104.4	105.2	106.0	103.3	628.4	QI
3	16	310	MARIČIĆ Miran	CRO	Croatia	105.0	103.9	103.0	105.6	105.3	104.6	627.4	QI
4	41	357	SOMOGYI Peter	HUN		104.3	104.9	103.2	104.8	104.2	105.7	627.1	QF
5	2	347	PEKLER Zalan	HUN		103.4	102.9	104.7	104.6	104.9	105.4	625.9	QF
6	38	322	STEFANOVIC Milutin	SRB	Serbia	104.0	104.3	102.4	105.4	105.4	103.9	625.4	QI
7	13	333	SEBIĆ Milenko	SRB	Serbia	104.4	102.7	103.9	105.0	104.0	105.3	625.3	QF
8	18	335	ČERINA Marin	CRO		102.4	103.5	105.4	104.1	104.3	104.7	624.4	QF
9	35	302	JANY Patrik	SVK	Slovakia I	104.5	106.1	101.2	105.5	102.8	103.8	623.9	
10	4	315	MIKULJAN Andrija	CRO	Croatia	103.6	104.9	103.9	104.1	102.8	104.2	623.5	
11	37	303	MEDVED Matej	SVK	Slovakia I	103.1	105.7	103.4	101.8	105.1	104.1	623.2	
12	10	305	HOLKO Ondrej	SVK	Slovakia II	103.5	103.1	105.3	105.4	103.3	102.0	622.6	
13	30	304	SULEK Stefan	SVK	Slovakia I	103.3	104.7	103.4	104.6	102.4	104.1	622.5	
14	34	301	FETISOV Vladislav	RUS		104.8	103.9	103.2	103.2	102.8	104.4	622.3	
15	15	314	MITROVIC Aleksa	SRB	Serbia	104.0	104.8	104.4	104.8	102.1	101.5	621.6	
16	36	323	TOMAŠEVIĆ Denis	CRO		103.3	102.3	103.9	103.7	104.3	104.0	621.5	
17	14	340	MALOVIĆ Luka	CRO		103.3	104.4	102.3	102.7	104.4	103.2	620.3	
18	45	321	ŠUMAK Jan	SLO		102.4	102.8	103.1	104.0	103.4	103.7	619.4	
19	12	317	ĐURKOVIĆ Bojan	CRO		103.4	102.3	101.9	102.2	105.7	103.3	618.8	
20	28	316	PETANJEK Borna	CRO		102.6	101.1	102.9	104.4	104.5	103.2	618.7	
21	32	320	OBOROVEČKI Martin	CRO		104.5	103.7	102.3	102.8	101.8	102.7	617.8	
22	29	325	PETELINEK Jakob	SLO	Slovenia	103.4	102.5	101.2	104.4	103.0	102.3	616.8	
23	19	312	POTRČ Simon	SLO		100.7	103.3	103.5	103.9	101.8	103.5	616.7	
24	31	326	PRESTEREL Anže	SLO	Slovenia	102.0	101.3	104.2	102.4	103.4	103.3	616.6	
25	8	327	KLOPČIČ Nejc	SLO	Slovenia	101.9	103.9	102.2	102.5	101.6	104.1	616.2	
26	17	346	DEBEVEC Rajmond	SLO		102.8	101.8	101.8	102.8	102.7	103.9	615.8	
27	9	336	SIKAVICA Josip	CRO		102.6	103.6	101.7	102.1	102.6	103.2	615.8	
28	37	371	ČERNI Mitja	SLO		101.2	102.9	102.3	103.2	102.6	103.5	615.7	
29	2	366	SODJA Jure	SLO		103.3	102.3	101.1	103.2	101.2	103.3	614.4	
30	43	345	VOJTKO Roman	SVK	Slovakia II	101.8	103.0	102.0	102.0	102.9	101.5	613.2	
31	7	313	JODL Benjamin	SLO		100.0	102.4	100.1	104.2	102.9	103.2	612.8	
32	13	318	ŠTRBENAC Luka	CRO		103.5	101.3	101.7	101.7	102.2	101.5	611.9	
33	33	330	LUKIĆ Luka	SLO		102.5	102.0	101.9	102.2	100.6	101.5	610.7	
34	10	365	JARNI Domen	SLO		101.9	102.6	101.0	101.0	101.0	103.0	610.5	
35	5	337	MOIČEVIĆ Željko	SLO		99.9	101.4	102.4	102.8	101.7	102.3	610.5	
/ersion	of 1	3 JAN 20	019, 17:24	Q1000001	A1301190000.4	100000 AF	360 n n	01.pdf			3	Page 1	of 5

























Dani	ED	DIE N	Name	1	T2535			Ser	ies			Taket	Re
Rank	FP	Bib No	Name	Nat	Team	1	2	3	4	5	6	Total	m
36	27	329	SOČIČ Jure	SLO		99.6	100.3	105.1	99.5	102.4	103.5	610.4	
37	3	255	KADUNC Maj	SLO	SD Trzin	99.5	102.7	103.6	101.5	100.6	102.4	610.3	
38	25	331	ADLEŠIČ Jernej	SLO	SD Trzin	101.6	99.5	102.7	102.3	102.3	101.7	610.1	
39	36	349	ŽIVČIČ Tin	CRO		100.8	102.1	100.8	101.5	102.2	102.4	609.8	
40	5	358	ŽALIK Tadej	SLO	SD Štefan Kov	101.5	101.6	102.2	101.9	100.8	101.7	609.7	
41	34	351	SEVER Kristijan	CRO		100.9	101.9	100.4	101.6	102.9	101.7	609.4	
42	42	339	STIPANČIĆ Bojan	CRO		100.0	101.0	102.6	101.8	100.8	102.2	608.4	
43	33	362	BABAČA Eman Ernest	SLO		101.9	102.5	96.4	101.9	101.7	103.9	608.3	
44	4	350	BULAJA Darko	CRO		102.1	102.6	101.3	100.8	102.3	98.6	607.7	
45	16	361	MAUČEC Uroš	SLO	SD Štefan Kov	100.9	101.8	100.6	100.3	101.8	102.2	607.6	
46	9	319	ČUTURA Vito	CRO		100.7	103.0	99.4	102.0	100.9	100.4	606.4	
47	11	328	LUŽAR Blaž	SLO		98.9	101.3	101.8	102.1	103.0	98.8	605.9	
48	3	344	MARTON Timotej	SVK	Slovakia II	102.3	100.2	101.6	100.3	100.6	100.6	605.6	
49	32	352	TKALČEVIĆ Valentino	CRO		99.7	102.0	99.8	99.9	101.8	101.3	604.5	
50	7	359	REŽONJA Leon	SLO	SD Štefan Kov	99.4	102.7	100.7	100.7	100.8	99.9	604.2	
51	1	370	STRAKUŠEK Oto	SLO		98.2	99.8	101.7	101.2	102.4	100.7	604.0	
52	26	353	RAŠPERGER Filip	CRO		100.3	102.8	99.5	100.6	96.4	102.9	602.5	
53	6	343	FARKAŠ Patrik	SLO		96.1	99.2	100.8	101.4	100.7	100.7	598.9	
54	8	308	SIMO Kornel	HUN		99.3	100.4	99.4	100.9	99.7	99.2	598.9	
55	14	332	MOČNIK Žan	SLO	SD Trzin	99.7	98.0	97.4	100.6	100.7	101.9	598.3	
56	6	341	OBROVAC Perica	CRO		101.3	100.3	98.9	95.8	104.4	96.9	597.6	
57	22	364	DOVČ Andraž	SLO		99.1	100.2	100.9	100.5	99.0	97.3	597.0	
58	17	367	CICMANOVIĆ ZIMET Ivo	SLO	SD Kidričevo	97.6	97.1	99.9	97.0	101.0	101.6	594.2	
59	15	342	RIBARIČ Mitja	SLO		101.0	96.5	99.3	98.2	98.8	99.8	593.6	
60	12	360	MAUČEC Gregor	SLO		98.1	96.2	101.0	99.8	95.5	99.4	590.0	
61	19	369	VUK Tilen	SLO	SD Kidričevo	100.4	96,0	98.2	94.3	97.1	100.4	586.4	
62	35	363	KORBAR Anton	SLO		94.8	96.3	99.7	95.4	100.2	96.4	582.8	
63	1	368	SOTO VARGAŠ Jan	SLO	SD Kidričevo	94.6	97.6	93.9	97.5	98.1	98.1	579.8	
		311	JAKOPIČEK Patrik	SLO									D
		324	MARKOJA Robert	SLO									D
		348	VAS Peter	HUN									D
		338	VRCIĆ Tvrtko	CRO									D

Protest Date / Time:

Summary

Number of athletes on this list: 67; Total number of athletes: 80; Total number of teams: 8

 Legend
 ZBB7592

 ____ Team Member
 Bib No
 Bib Number
 DNS
 Did Not Start

 FP
 Firing Point
 Nat
 Nation
 QF
 Qualified for Finals

 Rem
 Remarks

Version of 13 JAN 2019, 17:24 Q100000IA1301190000.400000.AR60.0.001.pdf B54F 3 Page 2 of 2



























GRAND PRIX RUŠE 2019 RESULTS 10m AIR RIFLE MEN TEAM



Ruše SUN 13 JAN 2019

ank	Bib No	Name			Seri	es			Total	Remarks
ank	DID NO	Name	1	2	3	4	5	6	Total	Remarks
1		Croatia	314.2	312.7	311.3	314.9	314.1	312.1	1879.3	
	334	GORŠA Petar	105.6	103.9	104.4	105.2	106.0	103.3	628.4	
	310	MARIČIĆ Miran	105.0	103.9	103.0	105.6	105.3	104.6	627.4	
	315	MIKULJAN Andrija	103.6	104.9	103.9	104.1	102.8	104.2	623.5	
2		Serbia	312.4	311.8	310.7	315.2	311.5	310.7	1872.3	
	322	STEFANOVIC Milutin	104.0	104.3	102.4	105.4	105.4	103.9	625.4	
	333	SEBIĆ Milenko	104.4	102.7	103.9	105.0	104.0	105.3	625.3	
	314	MITROVIC Aleksa	104.0	104.8	104.4	104.8	102.1	101.5	621.6	
3		Slovakia I	310.9	316.5	308.0	311.9	310.3	312.0	1869.6	
	302	JANY Patrik	104.5	106.1	101.2	105.5	102.8	103.8	623.9	
	303	MEDVED Matej	103.1	105.7	103.4	101.8	105.1	104.1	623.2	
	304	SULEK Stefan	103.3	104.7	103.4	104.6	102.4	104.1	622.5	
4		Slovenia	307.3	307.7	307.6	309.3	308.0	309.7	1849.6	
	325	PETELINEK Jakob	103.4	102.5	101.2	104.4	103.0	102.3	616.8	
	326	PRESTEREL Anže	102.0	101.3	104.2	102.4	103.4	103.3	616.6	
	327	KLOPČIČ Nejc	101.9	103.9	102.2	102.5	101.6	104.1	616.2	
5		Slovakia II	307.6	306.3	308.9	307.7	306.8	304.1	1841.4	
	305	HOLKO Ondrej	103.5	103.1	105.3	105.4	103.3	102.0	622.6	
	345	VOJTKO Roman	101.8	103.0	102.0	102.0	102.9	101.5	613.2	
	344	MARTON Timotej	102.3	100.2	101.6	100.3	100.6	100.6	605.6	
6		SD Štefan Kovač Turnišče	301.8	306.1	303.5	302.9	303.4	303.8	1821.5	
	358	ŽALIK Tadej	101.5	101.6	102.2	101.9	100.8	101.7	609.7	
	361	MAUČEC Uroš	100.9	101.8	100.6	100.3	101.8	102.2	607.6	
	359	REŽONJA Leon	99.4	102.7	100.7	100.7	100.8	99.9	604.2	
7		SD Trzin	300.8	300.2	303.7	304.4	303.6	306.0	1818.7	
	255	KADUNC Maj	99.5	102.7	103.6	101.5	100.6	102.4	610.3	
	331	ADLEŠIČ Jernej	101.6	99.5	102.7	102.3	102.3	101.7	610.1	
	332	MOČNIK Žan	99.7	98.0	07.4	100 6	100.7	101 0	598.3	

Version of 13 JAN 2019, 17:24

Q100000TA1301190000.400000.AR60.0.001.pdf

B54F

age 1 of 2

























Dank	Bib No	Name			Seri	ies			T-4-1	Damada
Kank	BID NO	Name	1	2	3	4	5	6	Total	Remarks
8		SD Kidričevo	292.6	290.7	292.0	288.8	296.2	300.1	1760.4	P
	367	CICMANOVIĆ ZIMET Ivo	97.6	97.1	99.9	97.0	101.0	101.6	594.2	2
	369	VUK Tilen	100.4	96.0	98.2	94.3	97.1	100.4	586.4	
	368	SOTO VARGAŠ Jan	94.6	97.6	93.9	97.5	98.1	98.1	579.8	3

Protest Date / Time:

Summary

Number of athletes on this list: 24; Total number of athletes: 80; Total number of teams: 8

Legend BIb No Bib Number Bib Number

 Bib No
 Bib Number

 Version of 13 JAN 2019, 17:24
 Q100000TA1301190000.400000.AR60.0.001.pdf
 B54F
 3
 Page 2 of 2

























GRAND PRIX RUŠE 2019 FINAL RESULTS 10m AIR PISTOL MEN



Ruše SUN 13 JAN 2019

Rk	Bib No	Name	Nat	1st Co Sta		21	nd Com	petitio	n Stage	e - Elim	ination		Total	Remarks
1	101	CHERNOUSOV Artem	RUS	51.3 10.4 10.3 10.1 9.8 10.7	103.1 10.5 10.2 10.4 10.5 10.2	124.1 10.4 10.6	143.6 9.8 9.7	164.5 10.5 10.4	184.3 10.1 9.7	203.4 9.1 10.0	223.5 10.1 10,0	10.1 10.2	243.8	
2	103	MUKHAMETIANOV Vadim	RUS	51.1 10.5 10.5 10.5 9.8 9.8	9.9 10.5 8.9 9.9 10.6	9.7 9.7	139.8 9.2 10.3	160.3 10.5 10.0	181.7 10.9 10.5	202.4 10.1 10.6	222.4 10.4 9.6	10.6 9.7	242.7	
3	126	MIKEC Damir	SRB	9.6 9.6 10.7 10.7 10.6	102.3 10.5 10.6 9.5 10.3 10.2	122.2 10.5 9.4	9.8 9.9	9.6 9.4	181.8 10.2 10.7	201.0 9.0 10.2	10.3 10.9		222.2	
4	102	ISAKOV Mikhail	RUS	52.1 10.0 10.8 10.4 10.1 10.8	101.8 10.1 9.4 10.3 10.8 9.1	120.7 9.3 9.6	9.4 10.4	9.1 9.2	178.5 10.4 9.3	10.3 9.6			198.4	
5	107	TUZINSKY Juraj	SVK	50.1 10.0 9.3 9.6 10.6 10.6	100.8 10.1 10.4 10.2 10.7 9.3	9.7 10.1	141.2 10.3 10.3	160.8 10.0 9.6	8.8 8.7				178.3	
6	127	GRGIC Dimitrije	SRB	48.7 10.0 9.8 9.4 9.7 9.8	98.3 9.9 10.2 9.6 9.7 10.2	9.4 10.2	137.5 10.0 9.6	9.9 10.2					157.6	
7	108	BALAZ Peter	SVK	48.0 8.7 9.7 9.8 9.8 10.0	97.9 10.0 9.6 9.6 10.0 10.7	9.5 10.4	9.2 8.7						135.7	
8	114	CINDRIĆ Vlado	CRO	44.5 7.9 9.3 9.7 8.5 9.1	92.9 9.9 9.6 9.3 9.6 10.0	10.3 9.8							113.0	

Note

Please note that there are records equally achieved by several athletes and only the first to set the record is shown. Refer to the Records list on ISSF website: www.issf-sports.org

 Legend
 8E958SDC

 Bib No
 Bib Number
 Nat
 Nation
 Rk
 Rank

 Version of 13 JAN 2019, 18:58
 F100000IA1301190000.1000000.AP60.0.001.pdf
 B54F
 1
 Page 1 of 1

























GRAND PRIX RUŠE 2019 RESULTS 10m AIR PISTOL MEN Qualification



Ruše SUN 13 JAN 2019

D1	ED.	Dik M	News	662	Toom			Serie	s			Total Re
Rank	FP	Bib No	Name	Nat	Team	1	2	3	4	5	6	Total m
1	6	101	CHERNOUSOV Artem	RUS	Russia	98	99	95	99	97	100	588-27x QI
2	16	102	ISAKOV Mikhail	RUS	Russia	97	98	98	99	97	97	586-21x QI
3	19	127	GRGIC Dimitrije	SRB		98	97	95	97	99	97	583-18x QI
4	37	126	MIKEC Damir	SRB		96	96	99	98	95	98	582-16x QI
5	14	107	TUZINSKY Juraj	SVK	Slovakia	95	97	96	99	98	95	580-17x QI
6	38	108	BALAZ Peter	SVK	Slovakia	95	96	95	95	99	97	577-26x QI
7	2	103	MUKHAMETIANOV Vadim	RUS		96	99	94	97	95	96	577-20x QI
8	4	114	CINDRIĆ Vlado	CRO	Croatia	94	98	96	95	96	96	575-19x QI
9	26	148	KAČAVENDA Uroš	CRO	Croatia	93	95	99	96	97	94	574-19x
10	34	105	MATSUDA Tomoyuki	JPN		96	95	94	97	96	96	574-11x
11	40	110	TATRAI Miklos	HUN	Hungary BH	94	97	96	96	95	95	573-13x
12	10	106	SONODA Yoshibobu	JPN		95	95	95	95	94	98	572-12x
13	26	149	BUTKOVIĆ Borna	CRO		95	94	97	96	93	96	571-15x
14	39	128	ŠPIRELJA Saša	CRO		94	97	95	96	94	94	570-17x
15	35	129	KOVAČEVIĆ Josip	CRO		96	96	95	98	90	95	570-10x
16	36	104	KILIN Nikolai	RUS	Russia	93	93	93	96	98	95	568-16x
17	32	109	KOSTUR Marek	SVK	Slovakia	93	96	96	95	93	94	567-13x
18	17	132	ČEPER Jože	SLO	Slovenia	94	96	91	96	93	95	565-13x
19	8	112	NAGY Mate	HUN	Hungary BH	95	95	96	94	94	91	565-13x
20	5	122	SIMONIČ Boštjan	SLO		94	93	94	94	93	96	564-19x
21	7	118	GRAMNJAK Boris	CRO		95	92	97	93	94	93	564-10x
22	28	111	NAGY Laszlo	HUN	Hungary BH	95	95	90	95	96	92	563-14x
23	22	124	CIGLARIČ Aleksander	SLO		94	95	90	97	95	92	563-13x
24	31	134	TKALEC Peter	SLO	Slovenia	92	95	96	95	91	93	562- 3x
25	9	139	POSAVEC Željko	CRO	Croatia	91	97	96	91	91	94	560-15x
26	45	150	ĆELIĆ Leon Luka	CRO		93	93	92	95	94	93	560-12x
27	24	120	LAMPL Thomas	AUT		91	92	91	94	95	96	559-13x
28	18	115	MATANIĆ Slavko	CRO		94	96	98	86	91	94	559-10x
29	29	143	IVANC Rok	SLO		94	93	90	93	95	93	558- 5x
30	25	154	KOSTANJEVEC Zlatko	SLO		88	92	95	95	94	93	557-14x
31	3	133	STOJAK Sašo	SLO	Slovenia	93	93	94	90	91	95	556-10x
32	20	155	POTOČNIK Matija	SLO		94	89	93	95	91	93	555-11x
33	43	136	CELEC Domen	SLO		93	92	94	93	93	88	553-14x
34	30	121	LOBOREC Krešimir	CRO		93	88	91	96	94	91	553- 7x
35	12	113	CINDRIĆ Matija	CRO		93	95	90	92	91	90	551-10x
/ersior	of 1	3 JAN 20	019, 13:33 Q1	00000IA13	01190000.1000	000.AP	60.0.00	1.pdf			1	Page 1 of 2

























Daniel.	ED.	Dik M-	Name	Net	T			Serie	s			Takel	Re
Rank	FP	Bib No	Name	Nat	Team	1	2	3	4	5	6	Total	m
36	13	123	SIMONIČ Simon	SLO		90	92	91	92	94	91	550-12	X
37	27	135	GMAJNIČ Anže	SLO		89	92	92	91	95	91	550-11	X
38	15	156	NIKOLIĆ Petar	SRB		89	91	92	94	92	92	550-10	X
39	33	130	SUNKO Darko	CRO		89	88	91	93	95	93	549- 8	X
40	44	119	KRAINZ Peter	AUT		94	91	88	90	93	91	547-12	X
41	27	142	SLAK Amadej	SLO		91	90	90	92	90	89	542- 7	X
42	28	151	ZADRAVEC Filip	CRO		91	92	91	89	90	88	541- 5	X
43	23	131	ŠPIRELJA Luka	CRO		91	91	91	87	89	90	539-11	x
44	42	117	ADAM Božidar	CRO		88	91	87	90	90	89	535- 9	X
45	30	116	ČAJKO TOPIĆ Ivor	CRO		92	85	89	89	90	90	535- 5	X
46	23	144	IVANC Franci	SLO		85	90	91	92	89	87	534- 6	X
47	24	152	LUGARIĆ Milan	CRO		89	88	86	87	86	90	526- 3	X
48	11	138	LUKEŽ Timon	SLO		78	90	92	84	93	87	524- 7	X
49	29	153	NOVOSELAC Goran	CRO		89	81	90	87	88	85	520- 4	X
50	1	140	ŠPINDLER Dušan	SLO		89	85	88	86	83	84	515- 6	X
51	41	137	KECELJ Matija	SLO		86	84	90	82	85	82	509- 2	X
52	25	125	MIHOLIČ Miran	SLO		87	86	84	46			303- 4	x D

Protest Date / Time:

Summary

Number of athletes on this list: 52; Total number of athletes: 81; Total number of teams: 5

Legend FP Rem

Team Member Firing Point Remarks Bib No

Bib Number Nation

Did Not Finish Qualified for Finals

s

Version of 13 JAN 2019, 13:33

Q100000IA1301190000.1000000.AP60.0.001.pdf

B54F

Page 2 of 2

147488AF

























GRAND PRIX RUŠE 2019 RESULTS 10m AIR PISTOL MEN TEAM



Ruše SUN 13 JAN 2019

a-le	Dib No	Name of the last o			Serie	es			Total	Damadea
lank	Bib No	Name	1	2	3	4	5	6	Total	Remarks
1		Russia	288	290	286	294	292	292	1742-64x	
	101	CHERNOUSOV Artem	98	99	95	99	97	100	588-27x	5
	102	ISAKOV Mikhail	97	98	98	99	97	97	586-21x	
	104	KILIN Nikolai	93	93	93	96	98	95	568-16x	
2		Slovakia	283	289	287	289	290	286	1724-56x	
	107	TUZINSKY Juraj	95	97	96	99	98	95	580-17x	
	108	BALAZ Peter	95	96	95	95	99	97	577-26x	i -
	109	KOSTUR Marek	93	96	96	95	93	94	567-13x	
3		Croatia	278	290	291	282	284	284	1709-53x	
	114	CINDRIĆ Vlado	94	98	96	95	96	96	575-19x	G)
	148	KAČAVENDA Uroš	93	95	99	96	97	94	574-19x	
	139	POSAVEC Željko	91	97	96	91	91	94	560-15x	er e
4		Hungary BHSE	284	287	282	285	285	278	1701-40x	
	110	TATRAI Miklos	94	97	96	96	95	95	573-13x	5
	112	NAGY Mate	95	95	96	94	94	91	565-13x	
	111	NAGY Laszlo	95	95	90	95	96	92	563-14x	i.
5		Slovenia	279	284	281	281	275	283	1683-26x	
	132	ČEPER Jože	94	96	91	96	93	95	565-13x	
	134	TKALEC Peter	92	95	96	95	91	93	562- 3x	Ď.
	133	STOJAK Sašo	93	93	94	90	91	95	556-10x	

Protest Date / Time:

Summary

Number of athletes on this list: 15; Total number of athletes: 81; Total number of teams: 5

Legend Bib No Bib No

Version of 13 JAN 2019, 13:34

Q100000TA1301190000.1000000.AP60.0.001.pdf

B54F

Page 1 of 1

B8F4BECF

























GRAND PRIX RUŠE 2019 FINAL RESULTS 10m AIR RIFLE WOMEN



Ruše SUN 13 JAN 2019

Rk	Bib No	Name	Nat	1st Co Stag		2r	nd Com	petitio	n Stage	e - Elim	ination		Total	Remarks
1	219	ARSOVIC Andrea	SRB	52.9 10.6 10.7 10.5 10.7 10.4	105.3 10.7 10.7 10.0 10.6 10.4	126.0 10.5 10.2	147.3 10.8 10.5	168.1 10.4 10.4	189.3 10.8 10.4	209.0 10.0 9.7	230.3 10.6 10.7	10.4 10.2	250.9	
2	242	GUSTIN Valentina	CRO	52.5 10.7 10.9 10.8 10.6 9.5	104.2 10.5 10.2 10.1 10.1 10.8	125.0 10.4 10.4	145.5 10.4 10.1	166.5 10.5 10.5	187.0 10.1 10.4	208.6 10.7 10.9	229.6 10.2 10.8	10.6 10.2	250.4	
3	221	DVORŠAK Živa	SLO	51.1 10.4 10.3 10.5 10.1 9.8	9.5 10.2 10.8 10.7 10.6	123.5 10.2 10.4	144.2 10.6 10.1	164.8 10.5 10.1	185.8 10.2 10.8	207.0 10.7 10.5	10.3 10.1		227.4	
4	202	BRATCHIKOVA Natalia	RUS	52.8 10.4 10.7 10.8 10.9 10.0	103.9 10.4 10.5 10.2 10.1 9.9	124.2 10.7 9.6	145.1 10.6 10.3	9.8 10.5	185.7 9.8 10.5	10.7			206.2	
5	233	ZELJKOVIĆ Marta	CRO	50.2 10.2 9.9 10.0 10.1 10.0	102.9 10.9 10.6 10.5 10.4 10.3	124.0 10.4 10.7	145.0 10.1 10.9	165.8 10.8 10.0	9.0 10.8				185.6	
6	220	LAZAREVIC Kristina	SRB	9.9 10.3 9.7 10.0 10.3	102.2 10.6 10.4 10.7 10.2 10.1	123.7 10.6 10.9	144.5 10.9 9.9	9.6 10.5					164.6	
7	201	IVANOVA Maria	RUS	49.7 10.0 10.3 9.6 10.2 9.6	102.7 10.4 10.4 10.5 10.9 10.8	9.5 10.7	10.3 10.0						143.2	
8	205	PEREC Tanja	CRO	50.6 10.7 10.5 9.1 10.3 10.0	101.7 10.2 10.4 10.2 9.5 10.8	10.3 10.3							122.3	

Note
Please note that there are records equally achieved by several athletes and only the first to set the record is shown.
Refer to the Records list on ISSF website: www.issf-sports.org

Legend							DAD1ADB9
Bib No	Bib Number	Nat	Nation	Rk	Rank		
Version	of 13 JAN 2019, 19:45	F000	0000IA1301190000.800	0000.AR60W.0.001.pdf	B54F	4	Page 1 of 1



























GRAND PRIX RUŠE 2019 RESULTS 10m AIR RIFLE WOMEN Qualification



Ruše SUN 13 JAN 2019

	-	DIL 11	3.5:	1 2	40.00			Ser	ies			+17.7	Re
Rank	FP	Bib No	Name	Nat	Team	1	2	3	4	5	6	Total	m
1	33	221	DVORŠAK Živa	SLO	Slovenia	104.6	105.0	103.7	104.7	104.5	105.2	627.7	Q
2	26	202	BRATCHIKOVA Natalia	RUS		102.6	104.9	105.8	103.8	105.4	103.3	625.8	Q
3	24	220	LAZAREVIC Kristina	SRB	Serbia	103.5	105.7	105.9	103.5	103.8	102.9	625.3	Q
4	28	205	PEREC Tanja	CRO	Croatia	104.7	104.3	105.7	103.1	103.8	102.8	624.4	Q
5	10	242	GUSTIN Valentina	CRO	Croatia	103.8	104.1	103.4	105.3	102.8	103.9	623.3	QI
6	8	201	IVANOVA Maria	RUS		100.6	105.4	105.1	105.0	104.4	102.8	623.3	Q
7	3	233	ZELJKOVIĆ Marta	CRO		103.7	104.3	103.6	104.6	102.5	104.1	622.8	Q
8	36	219	ARSOVIC Andrea	SRB	Serbia	103.4	103.4	104.1	103.2	104.5	104.0	622.6	QI
9	41	222	KUHARIČ Urška	SLO	Slovenia	104.9	103.7	102.0	103.5	103.7	104.1	621.9	(
10	4	231	MALIĆ Marija	SRB	Serbia	103.4	102.8	102.9	103.1	104.8	104.4	621.4	ļ
11	16	245	HYBLEROVA Jana	SVK	ŠCP Bratisl	104.3	104.8	103.5	102.7	102.3	103.5	621.1	
12	45	247	BAJOS Gitta	HUN		104.1	102.5	104.7	103.4	102.2	103.8	620.7	
13	20	256	KOBILŠEK Ana	CRO		103.9	102.9	102.9	103.2	103.2	104.3	620.4	
14	27	225	JEROVŠEK Klavdija	SLO	Slovenia	104.1	103.7	104.6	104.3	102.8	100.8	620.3	
15	18	234	VUKADIN Danijela	CRO		101.4	103.4	103.8	104.3	102.9	103.8	619.6	E
16	39	228	ŽNIDARIČ Nuša	SLO		104.3	103.1	103.4	104.0	103.7	99.8	618.3	
17	12	216	HERCEG Estera	CRO		102.5	101.2	104.1	104,2	102.8	103.3	618.1	
18	40	249	MARKELJ Vesna	SLO		103.8	102.6	102.3	103.1	105.1	101.2	618.1	
19	13	223	LUKIĆ Suzana	SLO		102.8	102.1	103.8	103.7	101.4	103.9	617.7	
20	6	217	PEJČIĆ Snježana	CRO	Croatia	101.7	102.2	103.2	102.6	103.7	104.2	617.6	6-1
21	14	232	PAVLIĆ Sandra	CRO		99.8	103.4	103.2	104.2	103.4	103.3	617.3	1
22	42	244	BENIKOVA Diana	SVK	ŠCP Bratisl	102.8	102.4	102.3	102.6	104.4	102.7	617.2	8
23	5	224	BENČINA Sonja	SLO		104.0	102.7	102.4	104.0	102.3	101.6	617.0).
24	32	252	MISKOLCZI Julianna	HUN		102.7	103.5	104.2	101.5	102.3	102.1	616.3	F
25	40	218	GLAD Melanie	CRO		102.8	102.7	102.3	104.1	100.6	102.8	615.3	
26	17	248	KISS Eva	HUN		104.1	100.5	102.6	102.0	103.1	102.8	615.1	
27	30	235	URBAS Amadea	CRO		101.2	102.9	102.8	101.6	103.1	102.8	614.4	k
28	19	246	SKOTKOVA Dominika	SVK	ŠCP Bratisl	100.8	102.0	102.0	101.2	104.0	103.7	613.7	
29	37	229	HRAŠOVEC Urška	SLO		101.8	100.6	102.0	103.0	101.1	104.8	613.3	
30	1	208	ŠPINDLER Nuša	SLO		102.5	103.3	101.4	102.4	100.9	102.2	612.7	
31	7	230	FEVŽER Katarina	SLO		104.0	102.9	103.5	99.4	102.1	100.0	611.9) +
32	38	207	HANAK Gabriella	HUN		101.7	104.7	100.0	99.0	102.3	102.4	610.1	į.
33	9	227	KOSI Antonija	SLO		101.9	101.7	99.9	100.1	103.2	102.8	609.6	i
34	29	226	PREZELJ Naja	SLO		98.2	100.8	103.0	102.3	102.7	102.4	609.4	Ĺ
35	15	253	STRAKUŠEK Vesna	SLO		102.6	102.2	102.2	101.5	100.5	99.9	608.9	(
/ersior	of 1	3 JAN 20	019, 15:29 Q0	000000IA13	01190000.800	000.AR	.0.W0	001.pdf			4	Page 1	of 2

























	FP	Dile Na	Name of the last o	10.00	T	11		Ser	ies			Taket	Re
Rank	FP	Bib No	Name	Nat	Team	1	2	3	4	5	6	Total	m
36	11	237	KOLENC Olja	SLO		102.3	100.7	101.6	101.1	100.6	100.6	606.9	
37	42	238	SLAK Sara	SLO		102.0	99.7	101.0	101.7	97.9	102.1	604.4	6
38	22	241	HRŠAK Iva	CRO		100.2	101.2	102.6	100.7	98.9	99.9	603.5	
39	44	243	MATASIĆ Kristina	CRO		100.9	98.9	100.6	99.2	100.8	102.8	603.2	
40	25	215	PLAVČIĆ Ivona	CRO		99.8	100.2	101.3	102.2	101.5	97.4	602.4	
41	31	204	DETELA Ana Nuša	SLO		97.8	100.1	100.1	100.5	101.7	99.7	599.9	Pi
42	23	257	KOVAČ Ina	CRO		98.9	96.0	99.3	103.3	102.9	99.3	599.7	
43	34	236	MILANOVIĆ Klara	CRO		100.7	99.2	101.7	101.3	97.6	98.9	599.4	
44	41	212	JUNGER Zala	SLO		101.1	97.3	101.0	99.8	99.1	99.5	597.8	
45	2	203	RUTNIK Špela	SLO		99.6	98.1	96.7	99.8	97.7	97.8	589.7	
46	43	213	OSRAJNIK Klara	SLO		97.4	96.7	97.7	97.5	101.6	96.6	587.5	į.
47	35	254	GOLOB Irena	SLO		97.4	96.7	97.8	96.8	92.6	99.1	580.4	
48	39	214	KREMPL Urška	SLO		96.2	92.2	94.1	98.5	95.3	93.0	569.3	ř
		210	STAJNKO Brina	SLO									1

Protest Date / Time:

Summary

Number of athletes on this list: 49; Total number of athletes: 49; Total number of teams: 4

 Legend
 55A6D9B4

 _____ Team Member
 Bib No
 Bib Number
 DNS
 Did Not Start

 FP
 Firing Point
 Nat
 Nation
 QF
 Qualified for Finals

 Rem
 Remarks

Version of 13 JAN 2019, 15:29 Q000000IA1301190000.800000.AR60W.0.001.pdf B54F 4 Page 2 of 2



























GRAND PRIX RUŠE 2019 RESULTS 10m AIR RIFLE WOMEN **TEAM**



Ruše SUN 13 JAN 2019

Siovenia 1 2 3 4 5 6 Total Remark	Danie	Dit No	News			Seri	es			Total	Remarks
221 DVORŠAK Živa 104.6 105.0 103.7 104.7 104.5 105.2 627.7 222 KUHARIČ Urška 104.9 103.7 102.0 103.5 103.7 104.1 621.9 225 JEROVŠEK Klavdija 104.1 103.7 104.6 104.3 102.8 100.8 620.3 22 Serbia 310.3 311.9 312.9 309.8 313.1 311.3 1869.3 220 LAZAREVIC Kristina 103.5 105.7 105.9 103.5 103.8 102.9 625.3 219 ARSOVIC Andrea 103.4 103.4 104.1 103.2 104.5 104.0 622.6 231 MALIĆ Marija 103.4 102.8 102.9 103.1 104.8 104.4 621.4 3 Croatia 310.2 310.6 312.3 311.0 310.3 310.9 1865.3 205 PEREC Tanja 104.7 104.3 105.7 103.1 103.8 102.8 624.4 242 GUSTIN Valentina 103.8 104.1 103.4 105.3 102.8 103.9 623.3 217 PEJČIĆ Snježana 101.7 102.2 103.2 102.6 103.7 104.2 617.6 4 ŠCP Bratislava 307.9 309.2 307.8 306.5 310.7 309.9 1852.0 245 HYBLEROVA Jana 104.8 104.8 103.4 102.8 102.9 102.1 102.6 104.4 102.7 617.2	капк	BID NO	Name	1	2	3	4	5	6	Total	Remarks
222 KUHARIČ Urška 104.9 103.7 102.0 103.5 103.7 104.1 621.9 225 JEROVŠEK Klavdija 104.1 103.7 104.6 104.3 102.8 100.8 620.3 2 Serbia 310.3 311.9 312.9 309.8 313.1 311.3 1869.3 220 LAZAREVIC Kristina 103.5 105.7 105.9 103.5 103.8 102.9 625.3 219 ARSOVIC Andrea 103.4 103.4 104.1 103.2 104.5 104.0 622.6 231 MALIĆ Marija 103.4 102.8 102.9 103.1 104.8 104.4 621.4 3 Croatia 310.2 310.6 312.3 311.0 310.3 310.9 1865.3 205 PEREC Tanja 104.7 104.3 105.7 103.1 103.8 102.8 624.4 242 GUSTIN Valentina 103.8 104.1 103.4 105.3 102.8 103.9 623.3 217 PEJČIĆ Snježana 101.7 102.2 103.2 102.6 103.7 104.2 617.6 4 ŠCP Bratislava 307.9 309.2 307.8 306.5 310.7 309.9 1852.0 245 HYBLEROVA Jana 104.3 104.8 103.5 102.7 102.3 103.5 621.1 244 BENIKOVA Diana 102.8 102.4 102.3 102.6 104.4 102.7 617.2	1		Slovenia	313.6	312.4	310.3	312.5	311.0	310.1	1869.9	
225 JEROVŠEK Klavdija 104.1 103.7 104.6 104.3 102.8 100.8 620.3 2 Serbia 310.3 311.9 312.9 309.8 313.1 311.3 1869.3 220 LAZAREVIC Kristina 103.5 105.7 105.9 103.5 103.8 102.9 625.3 219 ARSOVIC Andrea 103.4 103.4 104.1 103.2 104.5 104.0 622.6 231 MALIĆ Marija 103.4 102.8 102.9 103.1 104.8 104.4 621.4 3 Croatia 310.2 310.6 312.3 311.0 310.3 310.9 1865.3 205 PEREC Tanja 104.7 104.3 105.7 103.1 103.8 102.8 624.4 242 GUSTIN Valentina 103.8 104.1 103.4 105.3 102.8 103.9 623.3 217 PEJČIĆ Snježana 101.7 102.2 103.2 102.6 103.7 104.2 617.6 4 ŠCP Bratislava 307.9 309.2 307.8 306.5 310.7 309.9 1852.0 245 HYBLEROVA Jana 104.3 104.8 103.5 102.7 102.3 103.5 621.1 244 BENIKOVA Diana 102.8 102.4 102.3 102.6 104.4 102.7 617.2		221	DVORŠAK Živa	104.6	105.0	103.7	104.7	104.5	105.2	627.7	
2 Serbia 310.3 311.9 312.9 309.8 313.1 311.3 1869.3 220 LAZAREVIC Kristina 103.5 105.7 105.9 103.5 103.8 102.9 625.3 219 ARSOVIC Andrea 103.4 103.4 104.1 103.2 104.5 104.0 622.6 231 MALIĆ Marija 103.4 102.8 102.9 103.1 104.8 104.4 621.4 3 Croatia 310.2 310.6 312.3 311.0 310.3 310.9 1865.3 205 PEREC Tanja 104.7 104.3 105.7 103.1 103.8 102.8 624.4 242 GUSTIN Valentina 103.8 104.1 103.4 105.3 102.8 103.9 623.3 217 PEJČIĆ Snježana 101.7 102.2 103.2 102.6 103.7 104.2 617.6 4 ŠCP Bratislava 307.9 309.2 307.8 306.5 310.7 309.9 1852.0 245 HYBLEROVA Jana 104.3 102.4 102.3		222	KUHARIČ Urška	104.9	103.7	102.0	103.5	103.7	104.1	621.9	
220 LAZAREVIC Kristina 103.5 105.7 105.9 103.5 103.8 102.9 625.3 219 ARSOVIC Andrea 103.4 103.4 104.1 103.2 104.5 104.0 622.6 231 MALIĆ Marija 103.4 102.8 102.9 103.1 104.8 104.4 621.4 3 Croatia 310.2 310.6 312.3 311.0 310.3 310.9 1865.3 205 PEREC Tanja 104.7 104.3 105.7 103.1 103.8 102.8 624.4 242 GUSTIN Valentina 103.8 104.1 103.4 105.3 102.8 103.9 623.3 217 PEJČÍĆ Snježana 101.7 102.2 103.2 102.6 103.7 104.2 617.6 4 ŠCP Bratislava 307.9 309.2 307.8 306.5 310.7 309.9 1852.0 245 HYBLEROVA Jana 104.3 102.4 102.3 102.6 104.4 102.7 617.2 244 BENIKOVA Diana 102.8 102.4		225	JEROVŠEK Klavdija	104.1	103.7	104.6	104.3	102.8	100.8	620.3	ig-
219 ARSOVIC Andrea 103.4 103.4 104.1 103.2 104.5 104.0 622.6 231 MALIĆ Marija 103.4 102.8 102.9 103.1 104.8 104.4 621.4 3 Croatia 310.2 310.6 312.3 311.0 310.3 310.9 1865.3 205 PEREC Tanja 104.7 104.3 105.7 103.1 103.8 102.8 624.4 242 GUSTIN Valentina 103.8 104.1 103.4 105.3 102.8 103.9 623.3 217 PEJČIĆ Snježana 101.7 102.2 103.2 102.6 103.7 104.2 617.6 4 ŠCP Bratislava 307.9 309.2 307.8 306.5 310.7 309.9 1852.0 245 HYBLEROVA Jana 104.3 102.4 102.3 102.6 104.4 102.7 617.2 244 BENIKOVA Diana 102.8 102.4 102.3 102.6 104.4 102.7 617.2	2		Serbia	310.3	311.9	312.9	309.8	313.1	311.3	1869.3	
231 MALIĆ Marija 103.4 102.8 102.9 103.1 104.8 104.4 621.4 3 Croatia 310.2 310.6 312.3 311.0 310.3 310.9 1865.3 205 PEREC Tanja 104.7 104.3 105.7 103.1 103.8 102.8 624.4 242 GUSTIN Valentina 103.8 104.1 103.4 105.3 102.8 103.9 623.3 217 PEJČÍĆ Snježana 101.7 102.2 103.2 102.6 103.7 104.2 617.6 4 ŠCP Bratislava 307.9 309.2 307.8 306.5 310.7 309.9 1852.0 245 HYBLEROVA Jana 104.3 104.8 103.5 102.7 102.3 103.5 621.1 244 BENIKOVA Diana 102.8 102.4 102.3 102.6 104.4 102.7 617.2		220	LAZAREVIC Kristina	103.5	105.7	105.9	103.5	103.8	102.9	625.3	
3 Croatia 310.2 310.6 312.3 311.0 310.3 310.9 1865.3 205 PEREC Tanja 104.7 104.3 105.7 103.1 103.8 102.8 624.4 242 GUSTIN Valentina 103.8 104.1 103.4 105.3 102.8 103.9 623.3 217 PEJČIĆ Snježana 101.7 102.2 103.2 102.6 103.7 104.2 617.6 4 ŠCP Bratislava 307.9 309.2 307.8 306.5 310.7 309.9 1852.0 245 HYBLEROVA Jana 104.3 104.8 103.5 102.7 102.3 103.5 621.1 244 BENIKOVA Diana 102.8 102.4 102.3 102.6 104.4 102.7 617.2		219	ARSOVIC Andrea	103.4	103.4	104.1	103.2	104.5	104.0	622.6	3
205 PEREC Tanja 104.7 104.3 105.7 103.1 103.8 102.8 624.4 242 GUSTIN Valentina 103.8 104.1 103.4 105.3 102.8 103.9 623.3 217 PEJČIĆ Snježana 101.7 102.2 103.2 102.6 103.7 104.2 617.6 4 ŠCP Bratislava 307.9 309.2 307.8 306.5 310.7 309.9 1852.0 245 HYBLEROVA Jana 104.3 104.8 103.5 102.7 102.3 103.5 621.1 244 BENIKOVA Diana 102.8 102.4 102.3 102.6 104.4 102.7 617.2		231	MALIĆ Marija	103.4	102.8	102.9	103.1	104.8	104.4	621.4	ř.
242 GUSTIN Valentina 103.8 104.1 103.4 105.3 102.8 103.9 623.3 217 PEJČIĆ Snježana 101.7 102.2 103.2 102.6 103.7 104.2 617.6 4 ŠCP Bratislava 307.9 309.2 307.8 306.5 310.7 309.9 1852.0 245 HYBLEROVA Jana 104.3 104.8 103.5 102.7 102.3 103.5 621.1 244 BENIKOVA Diana 102.8 102.4 102.3 102.6 104.4 102.7 617.2	3		Croatia	310.2	310.6	312.3	311.0	310.3	310.9	1865.3	
217 PEJČIĆ Snježana 101.7 102.2 103.2 102.6 103.7 104.2 617.6 4 ŠCP Bratislava 307.9 309.2 307.8 306.5 310.7 309.9 1852.0 245 HYBLEROVA Jana 104.3 104.8 103.5 102.7 102.3 103.5 621.1 244 BENIKOVA Diana 102.8 102.4 102.3 102.6 104.4 102.7 617.2		205	PEREC Tanja	104.7	104.3	105.7	103.1	103.8	102.8	624.4	e e
4 ŠCP Bratislava 307.9 309.2 307.8 306.5 310.7 309.9 1852.0 245 HYBLEROVA Jana 104.3 104.8 103.5 102.7 102.3 103.5 621.1 244 BENIKOVA Diana 102.8 102.4 102.3 102.6 104.4 102.7 617.2		242	GUSTIN Valentina	103.8	104.1	103.4	105.3	102.8	103.9	623.3	3
245 HYBLEROVA Jana 104.8 103.5 102.7 102.3 103.5 621.1 244 BENIKOVA Diana 102.8 102.4 102.3 102.6 104.4 102.7 617.2		217	PEJČIĆ Snježana	101.7	102.2	103.2	102.6	103.7	104.2	617.6	3
244 BENIKOVA Diana 102.8 102.4 102.3 102.6 104.4 102.7 617.2	4		ŠCP Bratislava	307.9	309.2	307.8	306.5	310.7	309.9	1852.0	
		245	HYBLEROVA Jana	104.3	104.8	103.5	102.7	102.3	103.5	621.1	
246 SKOTKOVA Dominika 100.8 102.0 102.0 101.2 104.0 103.7 613.7		244	BENIKOVA Diana	102.8	102.4	102.3	102.6	104.4	102.7	617.2	
		246	SKOTKOVA Dominika	100.8	102.0	102.0	101.2	104.0	103.7	613.7	

Protest Date / Time:

Summary

Number of athletes on this list: 12; Total number of athletes: 49; Total number of teams: 4

8D3CA586

Legend Bib No

Version of 13 JAN 2019, 15:30 Q000000TA1301190000.800000.AR60W.0.001.pdf B54F Page 1 of 1



























GRAND PRIX RUŠE 2019 FINAL RESULTS 10m AIR PISTOL WOMEN



Ruše SUN 13 JAN 2019

Rk	Bib No	Name	Nat	1st Co Stag		21	nd Com	petitio	n Stag	e - Elim	ination		Total	Remarks
1	20	ARUNOVIC Zorana	SRB	50.6 10.0 10.0 9.7 10.2 10.7	100.6 10.6 10.4 10.0 10.6 8.4	121.0 10.7 9.7	140.9 10.2 9.7	160.5 9.5 10.1	181.4 10.4 10.5	202.2 10.5 10.3	222.5 10.2 10.1	10.1	242.9	
2	1	BATSARASHKINA Vitalina	RUS	49.0 9.0 10.1 10.4 9.8 9.7	98.5 10.6 10.5 9.1 9.9 9.4	119.0 10.0 10.5	139.6 10.1 10.5	160.0 10.6 9.8	180.7 10.3 10.4	201.3 10.0 10.6	222.0 10.4 10.3	10.4 9.8	242.2	
3	4	KORSHUNOVA Ekaterina	RUS	49.5 9.4 10.0 9.6 10.8 9.7	99.6 8.9 10.1 10.0 10.5 10.6	119.0 8.7 10.7	138.3 10.5 8.8	9.4 10.1	9.9 10.2	198.0 10.3 9.8	10.3 9.5		217.8	
4	3	MEDVEDEVA Svetlana	RUS	9.6 10.7 10.8 10.0 8.9	99.7 10.7 10.0 9.3 10.4 9.3	119.1 10.1 9.3	138.7 10.3 9.3	158.1 10.0 9.4	178.1 9,8 10.2	9,9 8.2			196.2	
5	39	MILOVANOVIĆ Jasmina	SRB	46.7 8.1 10.2 9.1 9.9 9.4	95.4 10.1 9.3 9.2 9.5 10.6	9.8 9.8	9.8 10.0	9.5 9.6	9.8 9.9				173.6	
6	5	KONISHI Yukari	JPN	46.1 10.2 10.0 8.8 10.0 7.1	92.9 9.7 8.7 9.5 9.8 9.1	9.2 9.4	9.6 9.4	10.0 9.6					150.1	
7	21	MOMCILOVIC VELICKOVIC Bobana	SRB	44.6 10.2 7.7 8.5 8.1 10.1	92.7 9.6 10.0 9.1 9.9 9.5	111.5 9.9 8.9	9.3 9.3						130.1	
8	18	VODEB Katja	SLO	46.7 10.2 10.0 8.9 9.3 8.3	92.2 10.2 9.3 7.9 8.2 9.9	9.9 8.2							110.3	

Note
Please note that there are records equally achieved by several athletes and only the first to set the record is shown.
Refer to the Records list on ISSF website: www.issf-sports.org

Legend 3746915D F000000IA1301190000.2000000.AP60W.0.001.pdf Version of 13 JAN 2019, 18:12 B54F



























GRAND PRIX RUŠE 2019 RESULTS 10m AIR PISTOL WOMEN Qualification



Ruše SUN 13 JAN 2019

Rank	FP	Bib No	Name	Nat	Tage		Total Re					
					Team	1	2	3	4	5	6	Total m
1	14	4	KORSHUNOVA Ekaterina	RUS	Russia	97	98	97	94	97	97	580-19x QF
2	40	1	BATSARASHKINA Vitalina	RUS	Russia	96	96	93	97	100	96	578-22x QF
3	33	21	MOMCILOVIC VELICKOVIC Bobana	SRB	Serbia	95	95	95	96	94	97	572-17x QF
4	37	20	ARUNOVIC Zorana	SRB	Serbia	95	96	92	98	94	96	571-17x QF
5	8	5	KONISHI Yukari	<u>JPN</u>	Japan	96	97	93	95	95	94	570-15x QF
6	4	3	MEDVEDEVA Svetlana	RUS	Russia	96	94	94	94	96	94	568-13x QF
7	9	18	VODEB Katja	SLO		96	94	90	98	95	95	568-10x QF
8	2	39	MILOVANOVIĆ Jasmina	SRB		91	93	96	97	95	96	568- 8x QF
9	30	2	LOMOVA Margarita	RUS		94	98	96	91	93	95	567-14x
10	16	6	YAMADA Satoko	JPN	Japan	98	94	94	93	93	95	567-13x
11	42	8	SATO Akiko	JPN	Japan	94	95	95	94	93	93	564-12x
12	31	24	BOLA UJČIČ Denis	SLO		92	95	94	93	93	96	563-15x
13	27	7	ZAITSU Mika	JPN		95	93	94	92	94	94	562-11x
14	43	28	PREZELJ Anja	SLO		93	93	94	93	95	93	561- 8x
15	41	35	KUZMAN Maja	CRO		94	93	91	94	91	95	558-11x
16	17	32	OMAZIĆ Matea	CRO	Croatia	91	93	95	92	93	94	558-10x
17	5	29	ŠČURI Sara	SLO		89	93	93	96	93	93	557-10x
18	10	10	SIKE Renata	HUN		91	95	93	90	93	95	557- 7x
19	6	9	HLEBEC Zlatka	CRO	Croatia	92	95	95	94	90	90	556-11x
20	11	26	SMOLIČ Klara	SLO	Slovenia	91	91	93	94	92	91	552- 7x
21	3	11	SULJIČ Sabina	SLO		92	93	88	92	93	93	551-10x
22	12	15	KOZUMPLIK Valentina	CRO		92	92	90	89	93	95	551- 8x
23	39	27	RAUŠL Majda	SLO	Slovenia	91	92	93	93	93	89	551- 6x
24	26	33	MAROVIĆ Marija	CRO	Croatia	93	90	95	94	85	93	550-12x
25	44	14	SKELEDŽIJA Lana	CRO		91	91	92	94	92	90	550- 6x
26	18	16	GOSCH Corina	AUT	Austria	90	91	91	90	92	95	549-11x
27	7	30	SRPČIČ Pia	SLO		94	86	95	86	93	94	548- 6x
28	35	17	ZIMPER Lisa	AUT	Austria	90	88	93	92	89	95	547-10x
29	13	25	TKALEC Jagoda	SLO	Slovenia	91	90	89	90	92	95	547- 7x
30	28	19	SILADJEV Marija	CRO		94	92	88	89	89	92	544- 5x
31	38	23	ŠPIRELJA Lana	CRO		89	87	91	96	89	87	539- 4x
32	25	12	KLEMENKO Polina	AUT	Austria	91	86	89	88	85	98	537- 3x
33	24	38	DJORDJEVIĆ Tamara	SRB		92	88	88	90	88	88	534- 7x
34	15	31	BOGŠA Nina	SLO		93	86	84	87	91	89	530- 8x

Version of 13 JAN 2019, 11:42

Q000000IA1301190000.2000000.AP60W.0.001.pdf

Page 1 of 2

























Rank	FP	Bib No	Name	Nat	+111		Series						
					Team	1	2	3	4	5	6	Total	m
35	36	13	MINĐEK Ela	CRO		85	89	83	91	89	92	529-10	x
36	32	34	ĆUBELIĆ Vladka	CRO		89	92	88	88	86	86	529- 8	x
37	29	37	ZELNIK GREGORČIČ Ula	SLO		87	94	84	88	89	86	528- 5	x
38	45	22	MARTINOVIĆ Nadja	SRB	Serbia	85	87	87	90	88	86	523- 3	x
39	19	40	SUNARA Tina	CRO		81	85	89	83	88	91	517- 5	x
40	34	36	ŠTRBAC Marijana Matea	CRO		94	89	95	94	89		461- 7	x D

Protest Date / Time:

Summary

Number of athletes on this list: 40; Total number of athletes: 40; Total number of teams: 6

Legend
Team Member
FP Firing Point
Rem Remarks

ib No Bib Numb at Nation

Did Not Finish Qualified for Finals

Version of 13 JAN 2019, 11:42

Q000000IA1301190000.2000000.AP60W.0.001.pdf

B54F

Page 2 of 2

9C1E124D

























GRAND PRIX RUŠE 2019 RESULTS 10m AIR PISTOL WOMEN TEAM



Ruše SUN 13 JAN 2019

Jank		Name Russia	Series						Total	Description
Rank			1	2	3	4	5	6	Total	Remarks
1			289	288	284	285	293	287	7 1726-54x	
	4	KORSHUNOVA Ekaterina	97	98	97	94	97	97	580-19x	
	1	BATSARASHKINA Vitalina	96	96	93	97	100	96	578-22x	
	3	MEDVEDEVA Svetlana	96	94	94	94	96	94	568-13x	
2		Serbia	281	284	283	291	283	289	1711-42x	
	21	MOMCILOVIC VELICKOVIC Bobana	95	95	95	96	94	97	572-17x	
	20	ARUNOVIC Zorana	95	96	92	98	94	96	571-17x	
	39	MILOVANOVIĆ Jasmina	91	93	96	97	95	96	568- 8x	
3		Japan	288	286	282	282	281	282	1701-40x	
	5	KONISHI Yukari	96	97	93	95	95	94	570-15x	
	6	YAMADA Satoko	98	94	94	93	93	95	567-13x	
	8	SATO Akiko	94	95	95	94	93	93	564-12x	
4		Croatia	276	278	285	280	268	277	1664-33x	
	32	OMAZIĆ Matea	91	93	95	92	93	94	558-10x	
	9	HLEBEC Zlatka	92	95	95	94	90	90	556-11x	
	33	MAROVIĆ Marija	93	90	95	94	85	93	550-12x	
5		Slovenia	273	273	275	277	277	275	1650-20x	
	26	SMOLIČ Klara	91	91	93	94	92	91	552- 7x	
	27	RAUŠL Majda	91	92	93	93	93	89	551- 6x	
	25	TKALEC Jagoda	91	90	89	90	92	95	547- 7x	
6		Austria	271	265	273	270	266	288	1633-24x	
	16	GOSCH Corina	90	91	91	90	92	95	549-11x	
	17	ZIMPER Lisa	90	88	93	92	89	95	547-10x	
	12	KLEMENKO Polina	91	86	89	88	85	98	537- 3x	

Protest Date / Time:

Summary

Number of athletes on this list: 18; Total number of athletes: 40; Total number of teams: 6

Legend

298DCD54

Bib No Bib Number
Version of 13 JAN 2019, 11:53

Q000000TA1301190000.2000000.AP60W.0.001.pdf

B54F 2

Page 1 of 1





















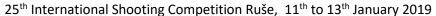




NOVI PRIHRANK Električni energiji dodajte še zemeljski plin in s paketom DVOJNI PLUS dodatno prihranite. Prinesite račun za električno energijo in zemeljski plin. Izračunamo vaš prihranek in pripravimo pogodbo. Spremembo paketa vam uredimo brezplačno.

080 21 15 · www.energijaplus.si · info@energijaplus.si





















ENERGIJA PLUS